



Full wwPDB EM Validation Report ⓘ

Jun 29, 2025 – 06:24 am BST

PDB ID : 7NI2 / pdb_00007ni2
EMDB ID : EMD-12349
Title : Wzc-K540M-4YE C8
Authors : Naismith, J.H.; Liu, J.W.; Yang, Y.
Deposited on : 2021-02-11
Resolution : 2.89 Å(reported)

This is a Full wwPDB EM Validation Report for a publicly released PDB entry.

We welcome your comments at validation@mail.wwpdb.org

A user guide is available at

<https://www.wwpdb.org/validation/2017/EMValidationReportHelp>

with specific help available everywhere you see the ⓘ symbol.

The types of validation reports are described at

<http://www.wwpdb.org/validation/2017/FAQs#types>.

The following versions of software and data (see [references ⓘ](#)) were used in the production of this report:

EMDB validation analysis : 0.0.1.dev118
MolProbity : 4-5-2 with Phenix2.0rc1
Percentile statistics : 20231227.v01 (using entries in the PDB archive December 27th 2023)
MapQ : 1.9.13
Ideal geometry (proteins) : Engh & Huber (2001)
Ideal geometry (DNA, RNA) : Parkinson et al. (1996)
Validation Pipeline (wwPDB-VP) : 2.44

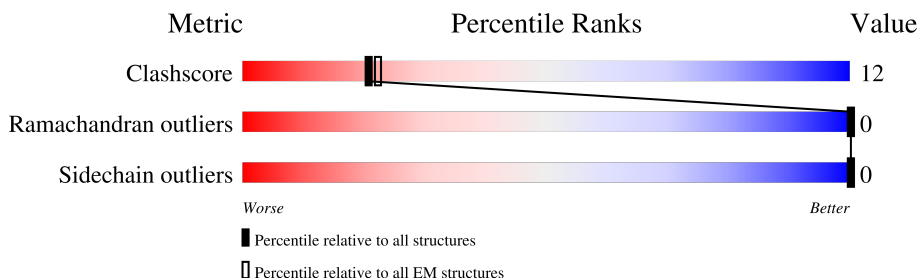
1 Overall quality at a glance

The following experimental techniques were used to determine the structure:

ELECTRON MICROSCOPY

The reported resolution of this entry is 2.89 Å.

Percentile scores (ranging between 0-100) for global validation metrics of the entry are shown in the following graphic. The table shows the number of entries on which the scores are based.



Metric	Whole archive (#Entries)	EM structures (#Entries)
Clashscore	210492	15764
Ramachandran outliers	207382	16835
Sidechain outliers	206894	16415

The table below summarises the geometric issues observed across the polymeric chains and their fit to the map. The red, orange, yellow and green segments of the bar indicate the fraction of residues that contain outliers for ≥ 3 , 2, 1 and 0 types of geometric quality criteria respectively. A grey segment represents the fraction of residues that are not modelled. The numeric value for each fraction is indicated below the corresponding segment, with a dot representing fractions $\leq 5\%$. The upper red bar (where present) indicates the fraction of residues that have poor fit to the EM map (all-atom inclusion $< 40\%$). The numeric value is given above the bar.

Mol	Chain	Length	Quality of chain
1	A	727	<div> <div>6%</div> <div>53%</div> <div>17%</div> <div>30%</div> </div>
1	B	727	<div> <div>6%</div> <div>52%</div> <div>18%</div> <div>30%</div> </div>
1	C	727	<div> <div>6%</div> <div>52%</div> <div>18%</div> <div>30%</div> </div>
1	D	727	<div> <div>6%</div> <div>53%</div> <div>18%</div> <div>30%</div> </div>
1	E	727	<div> <div>5%</div> <div>52%</div> <div>18%</div> <div>30%</div> </div>
1	F	727	<div> <div>6%</div> <div>52%</div> <div>18%</div> <div>30%</div> </div>
1	G	727	<div> <div>5%</div> <div>52%</div> <div>18%</div> <div>30%</div> </div>
1	H	727	<div> <div>6%</div> <div>53%</div> <div>18%</div> <div>30%</div> </div>

2 Entry composition

There is only 1 type of molecule in this entry. The entry contains 31344 atoms, of which 0 are hydrogens and 0 are deuteriums.

In the tables below, the AltConf column contains the number of residues with at least one atom in alternate conformation and the Trace column contains the number of residues modelled with at most 2 atoms.

- Molecule 1 is a protein called Tyrosine-protein kinase.

Mol	Chain	Residues	Atoms					AltConf	Trace
1	A	510	Total	C	N	O	S	0	0
			3918	2511	658	736	13		
1	B	510	Total	C	N	O	S	0	0
			3918	2511	658	736	13		
1	C	510	Total	C	N	O	S	0	0
			3918	2511	658	736	13		
1	D	510	Total	C	N	O	S	0	0
			3918	2511	658	736	13		
1	E	510	Total	C	N	O	S	0	0
			3918	2511	658	736	13		
1	F	510	Total	C	N	O	S	0	0
			3918	2511	658	736	13		
1	G	510	Total	C	N	O	S	0	0
			3918	2511	658	736	13		
1	H	510	Total	C	N	O	S	0	0
			3918	2511	658	736	13		

There are 96 discrepancies between the modelled and reference sequences:

Chain	Residue	Modelled	Actual	Comment	Reference
A	540	MET	LYS	engineered mutation	UNP A0A778WL64
A	595	ILE	VAL	conflict	UNP A0A778WL64
A	713	GLU	TYR	conflict	UNP A0A778WL64
A	715	GLU	TYR	conflict	UNP A0A778WL64
A	717	GLU	TYR	conflict	UNP A0A778WL64
A	718	GLU	TYR	conflict	UNP A0A778WL64
A	722	HIS	-	expression tag	UNP A0A778WL64
A	723	HIS	-	expression tag	UNP A0A778WL64
A	724	HIS	-	expression tag	UNP A0A778WL64
A	725	HIS	-	expression tag	UNP A0A778WL64
A	726	HIS	-	expression tag	UNP A0A778WL64
A	727	HIS	-	expression tag	UNP A0A778WL64
B	540	MET	LYS	engineered mutation	UNP A0A778WL64
B	595	ILE	VAL	conflict	UNP A0A778WL64

Continued on next page...

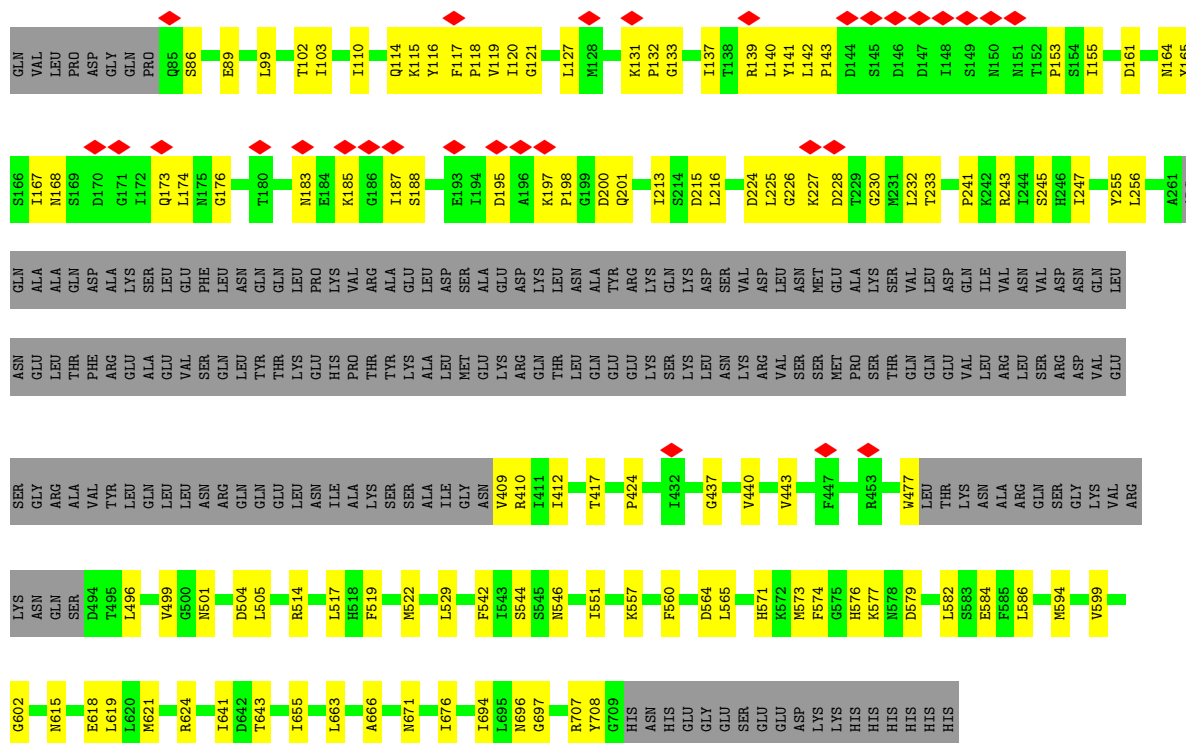
Continued from previous page...

Chain	Residue	Modelled	Actual	Comment	Reference
B	713	GLU	TYR	conflict	UNP A0A778WL64
B	715	GLU	TYR	conflict	UNP A0A778WL64
B	717	GLU	TYR	conflict	UNP A0A778WL64
B	718	GLU	TYR	conflict	UNP A0A778WL64
B	722	HIS	-	expression tag	UNP A0A778WL64
B	723	HIS	-	expression tag	UNP A0A778WL64
B	724	HIS	-	expression tag	UNP A0A778WL64
B	725	HIS	-	expression tag	UNP A0A778WL64
B	726	HIS	-	expression tag	UNP A0A778WL64
B	727	HIS	-	expression tag	UNP A0A778WL64
C	540	MET	LYS	engineered mutation	UNP A0A778WL64
C	595	ILE	VAL	conflict	UNP A0A778WL64
C	713	GLU	TYR	conflict	UNP A0A778WL64
C	715	GLU	TYR	conflict	UNP A0A778WL64
C	717	GLU	TYR	conflict	UNP A0A778WL64
C	718	GLU	TYR	conflict	UNP A0A778WL64
C	722	HIS	-	expression tag	UNP A0A778WL64
C	723	HIS	-	expression tag	UNP A0A778WL64
C	724	HIS	-	expression tag	UNP A0A778WL64
C	725	HIS	-	expression tag	UNP A0A778WL64
C	726	HIS	-	expression tag	UNP A0A778WL64
C	727	HIS	-	expression tag	UNP A0A778WL64
D	540	MET	LYS	engineered mutation	UNP A0A778WL64
D	595	ILE	VAL	conflict	UNP A0A778WL64
D	713	GLU	TYR	conflict	UNP A0A778WL64
D	715	GLU	TYR	conflict	UNP A0A778WL64
D	717	GLU	TYR	conflict	UNP A0A778WL64
D	718	GLU	TYR	conflict	UNP A0A778WL64
D	722	HIS	-	expression tag	UNP A0A778WL64
D	723	HIS	-	expression tag	UNP A0A778WL64
D	724	HIS	-	expression tag	UNP A0A778WL64
D	725	HIS	-	expression tag	UNP A0A778WL64
D	726	HIS	-	expression tag	UNP A0A778WL64
D	727	HIS	-	expression tag	UNP A0A778WL64
E	540	MET	LYS	engineered mutation	UNP A0A778WL64
E	595	ILE	VAL	conflict	UNP A0A778WL64
E	713	GLU	TYR	conflict	UNP A0A778WL64
E	715	GLU	TYR	conflict	UNP A0A778WL64
E	717	GLU	TYR	conflict	UNP A0A778WL64
E	718	GLU	TYR	conflict	UNP A0A778WL64
E	722	HIS	-	expression tag	UNP A0A778WL64
E	723	HIS	-	expression tag	UNP A0A778WL64

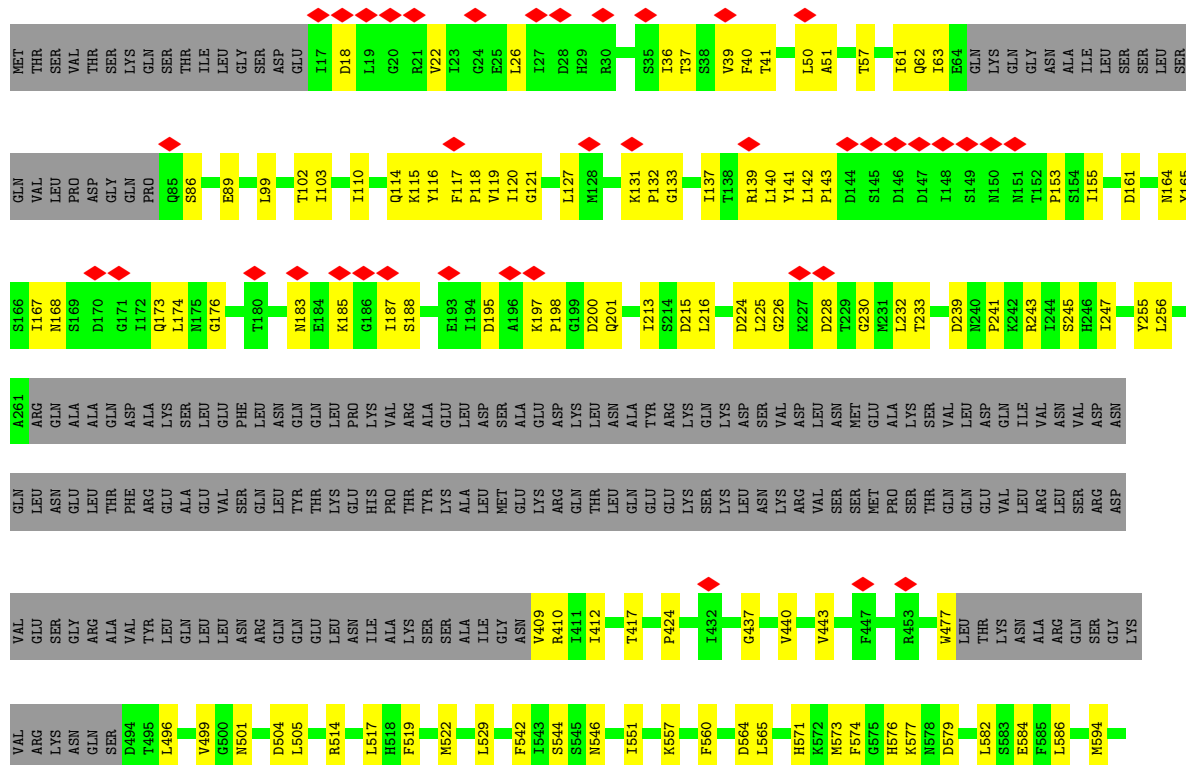
Continued on next page...


Continued from previous page...

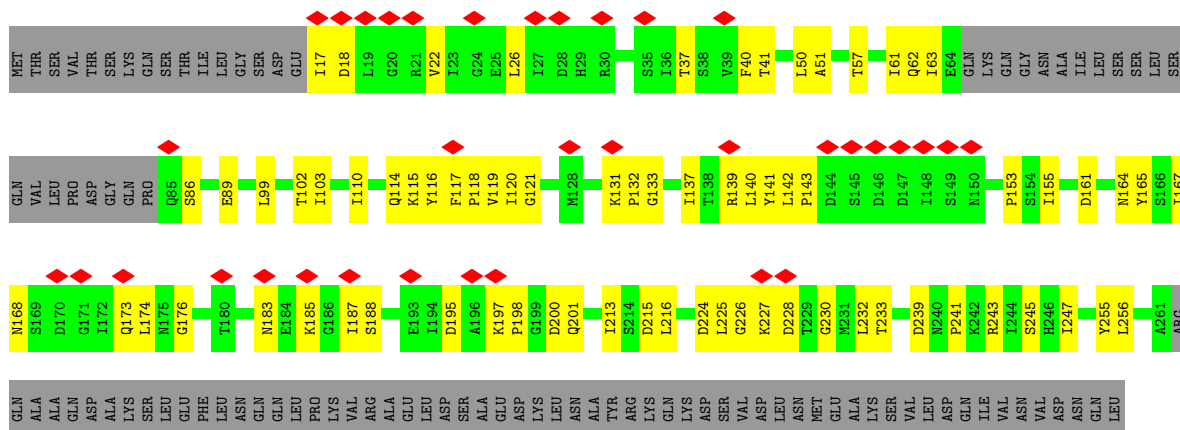
Chain	Residue	Modelled	Actual	Comment	Reference
E	724	HIS	-	expression tag	UNP A0A778WL64
E	725	HIS	-	expression tag	UNP A0A778WL64
E	726	HIS	-	expression tag	UNP A0A778WL64
E	727	HIS	-	expression tag	UNP A0A778WL64
F	540	MET	LYS	engineered mutation	UNP A0A778WL64
F	595	ILE	VAL	conflict	UNP A0A778WL64
F	713	GLU	TYR	conflict	UNP A0A778WL64
F	715	GLU	TYR	conflict	UNP A0A778WL64
F	717	GLU	TYR	conflict	UNP A0A778WL64
F	718	GLU	TYR	conflict	UNP A0A778WL64
F	722	HIS	-	expression tag	UNP A0A778WL64
F	723	HIS	-	expression tag	UNP A0A778WL64
F	724	HIS	-	expression tag	UNP A0A778WL64
F	725	HIS	-	expression tag	UNP A0A778WL64
F	726	HIS	-	expression tag	UNP A0A778WL64
F	727	HIS	-	expression tag	UNP A0A778WL64
G	540	MET	LYS	engineered mutation	UNP A0A778WL64
G	595	ILE	VAL	conflict	UNP A0A778WL64
G	713	GLU	TYR	conflict	UNP A0A778WL64
G	715	GLU	TYR	conflict	UNP A0A778WL64
G	717	GLU	TYR	conflict	UNP A0A778WL64
G	718	GLU	TYR	conflict	UNP A0A778WL64
G	722	HIS	-	expression tag	UNP A0A778WL64
G	723	HIS	-	expression tag	UNP A0A778WL64
G	724	HIS	-	expression tag	UNP A0A778WL64
G	725	HIS	-	expression tag	UNP A0A778WL64
G	726	HIS	-	expression tag	UNP A0A778WL64
G	727	HIS	-	expression tag	UNP A0A778WL64
H	540	MET	LYS	engineered mutation	UNP A0A778WL64
H	595	ILE	VAL	conflict	UNP A0A778WL64
H	713	GLU	TYR	conflict	UNP A0A778WL64
H	715	GLU	TYR	conflict	UNP A0A778WL64
H	717	GLU	TYR	conflict	UNP A0A778WL64
H	718	GLU	TYR	conflict	UNP A0A778WL64
H	722	HIS	-	expression tag	UNP A0A778WL64
H	723	HIS	-	expression tag	UNP A0A778WL64
H	724	HIS	-	expression tag	UNP A0A778WL64
H	725	HIS	-	expression tag	UNP A0A778WL64
H	726	HIS	-	expression tag	UNP A0A778WL64
H	727	HIS	-	expression tag	UNP A0A778WL64

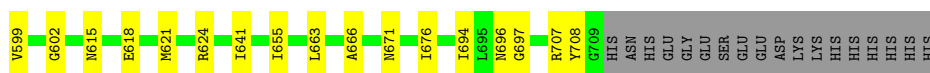


• Molecule 1: Tyrosine-protein kinase



Chain D:  6% 53% 18% 30%





4 Experimental information

Property	Value	Source
EM reconstruction method	SINGLE PARTICLE	Depositor
Imposed symmetry	POINT, Not provided	
Number of particles used	71319	Depositor
Resolution determination method	FSC 0.143 CUT-OFF	Depositor
CTF correction method	NONE	Depositor
Microscope	FEI TITAN KRIOS	Depositor
Voltage (kV)	300	Depositor
Electron dose ($e^-/\text{\AA}^2$)	57.5	Depositor
Minimum defocus (nm)	Not provided	
Maximum defocus (nm)	Not provided	
Magnification	Not provided	
Image detector	GATAN K3 (6k x 4k)	Depositor
Maximum map value	2.344	Depositor
Minimum map value	-1.207	Depositor
Average map value	0.008	Depositor
Map value standard deviation	0.060	Depositor
Recommended contour level	0.28	Depositor
Map size (\AA)	312.456, 312.456, 312.456	wwPDB
Map dimensions	376, 376, 376	wwPDB
Map angles ($^\circ$)	90.0, 90.0, 90.0	wwPDB
Pixel spacing (\AA)	0.831, 0.831, 0.831	Depositor

5 Model quality [i](#)

5.1 Standard geometry [i](#)

The Z score for a bond length (or angle) is the number of standard deviations the observed value is removed from the expected value. A bond length (or angle) with $|Z| > 5$ is considered an outlier worth inspection. RMSZ is the root-mean-square of all Z scores of the bond lengths (or angles).

Mol	Chain	Bond lengths		Bond angles	
		RMSZ	# Z >5	RMSZ	# Z >5
1	A	0.28	0/3976	0.39	0/5388
1	B	0.28	0/3976	0.39	0/5388
1	C	0.28	0/3976	0.39	0/5388
1	D	0.28	0/3976	0.39	0/5388
1	E	0.28	0/3976	0.39	0/5388
1	F	0.28	0/3976	0.39	0/5388
1	G	0.28	0/3976	0.39	0/5388
1	H	0.28	0/3976	0.39	0/5388
All	All	0.28	0/31808	0.39	0/43104

There are no bond length outliers.

There are no bond angle outliers.

There are no chirality outliers.

There are no planarity outliers.

5.2 Too-close contacts [i](#)

In the following table, the Non-H and H(model) columns list the number of non-hydrogen atoms and hydrogen atoms in the chain respectively. The H(added) column lists the number of hydrogen atoms added and optimized by MolProbity. The Clashes column lists the number of clashes within the asymmetric unit, whereas Symm-Clashes lists symmetry-related clashes.

Mol	Chain	Non-H	H(model)	H(added)	Clashes	Symm-Clashes
1	A	3918	0	4068	97	0
1	B	3918	0	4068	98	0
1	C	3918	0	4068	100	0
1	D	3918	0	4068	94	0
1	E	3918	0	4068	97	0
1	F	3918	0	4068	99	0
1	G	3918	0	4068	97	0
1	H	3918	0	4068	95	0

Continued on next page...

Continued from previous page...

Mol	Chain	Non-H	H(model)	H(added)	Clashes	Symm-Clashes
All	All	31344	0	32544	753	0

The all-atom clashscore is defined as the number of clashes found per 1000 atoms (including hydrogen atoms). The all-atom clashscore for this structure is 12.

All (753) close contacts within the same asymmetric unit are listed below, sorted by their clash magnitude.

Atom-1	Atom-2	Interatomic distance (Å)	Clash overlap (Å)
1:H:141:TYR:HB3	1:H:188:SER:HB3	1.64	0.80
1:A:141:TYR:HB3	1:A:188:SER:HB3	1.64	0.80
1:E:141:TYR:HB3	1:E:188:SER:HB3	1.64	0.80
1:F:141:TYR:HB3	1:F:188:SER:HB3	1.64	0.80
1:D:141:TYR:HB3	1:D:188:SER:HB3	1.63	0.79
1:C:141:TYR:HB3	1:C:188:SER:HB3	1.64	0.79
1:B:141:TYR:HB3	1:B:188:SER:HB3	1.63	0.79
1:G:141:TYR:HB3	1:G:188:SER:HB3	1.64	0.78
1:E:514:ARG:NH1	1:F:621:MET:SD	2.66	0.69
1:E:256:LEU:HD12	1:E:409:VAL:HG13	1.76	0.68
1:C:256:LEU:HD12	1:C:409:VAL:HG13	1.76	0.68
1:D:256:LEU:HD12	1:D:409:VAL:HG13	1.76	0.68
1:A:40:PHE:HE2	1:A:440:VAL:HG11	1.59	0.68
1:A:514:ARG:NH1	1:B:621:MET:SD	2.67	0.68
1:B:256:LEU:HD12	1:B:409:VAL:HG13	1.76	0.68
1:F:256:LEU:HD12	1:F:409:VAL:HG13	1.76	0.67
1:A:256:LEU:HD12	1:A:409:VAL:HG13	1.76	0.67
1:G:40:PHE:HE2	1:G:440:VAL:HG11	1.59	0.67
1:C:40:PHE:HE2	1:C:440:VAL:HG11	1.59	0.67
1:B:40:PHE:HE2	1:B:440:VAL:HG11	1.59	0.67
1:A:174:LEU:HD11	1:A:185:LYS:HE2	1.77	0.67
1:F:40:PHE:HE2	1:F:440:VAL:HG11	1.59	0.67
1:C:174:LEU:HD11	1:C:185:LYS:HE2	1.77	0.66
1:D:174:LEU:HD11	1:D:185:LYS:HE2	1.77	0.66
1:H:174:LEU:HD11	1:H:185:LYS:HE2	1.78	0.66
1:B:514:ARG:NH1	1:C:621:MET:SD	2.69	0.66
1:E:517:LEU:HD21	1:E:663:LEU:HD11	1.78	0.66
1:F:517:LEU:HD21	1:F:663:LEU:HD11	1.78	0.66
1:H:256:LEU:HD12	1:H:409:VAL:HG13	1.76	0.66
1:D:517:LEU:HD21	1:D:663:LEU:HD11	1.78	0.66
1:G:174:LEU:HD11	1:G:185:LYS:HE2	1.77	0.66
1:G:514:ARG:NH1	1:H:621:MET:SD	2.69	0.66
1:B:174:LEU:HD11	1:B:185:LYS:HE2	1.77	0.66

Continued on next page...

Continued from previous page...

Atom-1	Atom-2	Interatomic distance (Å)	Clash overlap (Å)
1:D:40:PHE:HE2	1:D:440:VAL:HG11	1.59	0.66
1:G:256:LEU:HD12	1:G:409:VAL:HG13	1.76	0.66
1:G:517:LEU:HD21	1:G:663:LEU:HD11	1.78	0.66
1:C:517:LEU:HD21	1:C:663:LEU:HD11	1.78	0.66
1:E:174:LEU:HD11	1:E:185:LYS:HE2	1.77	0.66
1:H:40:PHE:HE2	1:H:440:VAL:HG11	1.59	0.66
1:H:517:LEU:HD21	1:H:663:LEU:HD11	1.78	0.66
1:H:577:LYS:NZ	1:H:594:MET:O	2.24	0.66
1:F:174:LEU:HD11	1:F:185:LYS:HE2	1.77	0.66
1:A:517:LEU:HD21	1:A:663:LEU:HD11	1.78	0.66
1:B:517:LEU:HD21	1:B:663:LEU:HD11	1.78	0.65
1:E:40:PHE:HE2	1:E:440:VAL:HG11	1.59	0.65
1:B:577:LYS:NZ	1:B:594:MET:O	2.24	0.65
1:C:514:ARG:NH1	1:D:621:MET:SD	2.70	0.65
1:E:542:PHE:O	1:E:546:ASN:ND2	2.31	0.64
1:B:542:PHE:O	1:B:546:ASN:ND2	2.31	0.64
1:C:542:PHE:O	1:C:546:ASN:ND2	2.31	0.64
1:A:542:PHE:O	1:A:546:ASN:ND2	2.31	0.64
1:C:577:LYS:NZ	1:C:594:MET:O	2.24	0.64
1:G:542:PHE:O	1:G:546:ASN:ND2	2.31	0.64
1:D:542:PHE:O	1:D:546:ASN:ND2	2.31	0.64
1:H:542:PHE:O	1:H:546:ASN:ND2	2.31	0.64
1:F:514:ARG:NH1	1:G:621:MET:SD	2.71	0.63
1:D:514:ARG:NH1	1:E:621:MET:SD	2.72	0.63
1:E:577:LYS:NZ	1:E:594:MET:O	2.24	0.63
1:A:577:LYS:NZ	1:A:594:MET:O	2.24	0.63
1:D:577:LYS:NZ	1:D:594:MET:O	2.24	0.62
1:C:57:THR:HB	1:C:417:THR:HG22	1.82	0.62
1:D:57:THR:HB	1:D:417:THR:HG22	1.82	0.62
1:F:542:PHE:O	1:F:546:ASN:ND2	2.31	0.62
1:H:114:GLN:HE22	1:H:200:ASP:HB3	1.64	0.62
1:B:57:THR:HB	1:B:417:THR:HG22	1.82	0.62
1:F:114:GLN:HE22	1:F:200:ASP:HB3	1.65	0.62
1:G:114:GLN:HE22	1:G:200:ASP:HB3	1.65	0.62
1:G:119:VAL:HG13	1:G:120:ILE:HG23	1.82	0.62
1:E:57:THR:HB	1:E:417:THR:HG22	1.82	0.62
1:F:119:VAL:HG13	1:F:120:ILE:HG23	1.82	0.62
1:A:114:GLN:HE22	1:A:200:ASP:HB3	1.64	0.62
1:B:62:GLN:HB2	1:B:412:ILE:HD11	1.82	0.62
1:E:114:GLN:HE22	1:E:200:ASP:HB3	1.65	0.62
1:E:119:VAL:HG13	1:E:120:ILE:HG23	1.82	0.62

Continued on next page...

Continued from previous page...

Atom-1	Atom-2	Interatomic distance (Å)	Clash overlap (Å)
1:C:62:GLN:HB2	1:C:412:ILE:HD11	1.82	0.62
1:D:119:VAL:HG13	1:D:120:ILE:HG23	1.82	0.62
1:F:57:THR:HB	1:F:417:THR:HG22	1.82	0.62
1:H:119:VAL:HG13	1:H:120:ILE:HG23	1.82	0.62
1:A:62:GLN:HB2	1:A:412:ILE:HD11	1.82	0.62
1:B:114:GLN:HE22	1:B:200:ASP:HB3	1.65	0.62
1:E:514:ARG:NH2	1:F:618:GLU:OE2	2.32	0.62
1:G:57:THR:HB	1:G:417:THR:HG22	1.82	0.62
1:A:57:THR:HB	1:A:417:THR:HG22	1.82	0.61
1:D:114:GLN:HE22	1:D:200:ASP:HB3	1.65	0.61
1:G:577:LYS:NZ	1:G:594:MET:O	2.24	0.61
1:C:114:GLN:HE22	1:C:200:ASP:HB3	1.65	0.61
1:D:62:GLN:HB2	1:D:412:ILE:HD11	1.82	0.61
1:H:57:THR:HB	1:H:417:THR:HG22	1.82	0.61
1:B:519:PHE:HA	1:B:522:MET:HE3	1.82	0.61
1:C:119:VAL:HG13	1:C:120:ILE:HG23	1.82	0.61
1:B:119:VAL:HG13	1:B:120:ILE:HG23	1.82	0.61
1:H:62:GLN:HB2	1:H:412:ILE:HD11	1.82	0.61
1:A:119:VAL:HG13	1:A:120:ILE:HG23	1.82	0.61
1:A:519:PHE:HA	1:A:522:MET:HE3	1.82	0.61
1:E:62:GLN:HB2	1:E:412:ILE:HD11	1.82	0.61
1:H:519:PHE:HA	1:H:522:MET:HE3	1.82	0.61
1:E:519:PHE:HA	1:E:522:MET:HE3	1.82	0.60
1:F:62:GLN:HB2	1:F:412:ILE:HD11	1.82	0.60
1:F:615:ASN:HB2	1:F:618:GLU:HB2	1.84	0.60
1:G:62:GLN:HB2	1:G:412:ILE:HD11	1.82	0.60
1:A:615:ASN:HB2	1:A:618:GLU:HB2	1.84	0.60
1:G:519:PHE:HA	1:G:522:MET:HE3	1.82	0.60
1:F:86:SER:OG	1:F:224:ASP:OD1	2.20	0.60
1:D:519:PHE:HA	1:D:522:MET:HE3	1.82	0.60
1:F:519:PHE:HA	1:F:522:MET:HE3	1.82	0.60
1:C:519:PHE:HA	1:C:522:MET:HE3	1.82	0.60
1:G:615:ASN:HB2	1:G:618:GLU:HB2	1.84	0.60
1:B:615:ASN:HB2	1:B:618:GLU:HB2	1.84	0.60
1:E:615:ASN:HB2	1:E:618:GLU:HB2	1.84	0.60
1:D:86:SER:OG	1:D:224:ASP:OD1	2.20	0.60
1:B:197:LYS:NZ	1:B:198:PRO:O	2.36	0.59
1:C:86:SER:OG	1:C:224:ASP:OD1	2.20	0.59
1:D:197:LYS:NZ	1:D:198:PRO:O	2.36	0.59
1:G:86:SER:OG	1:G:224:ASP:OD1	2.20	0.59
1:D:615:ASN:HB2	1:D:618:GLU:HB2	1.84	0.59

Continued on next page...

Continued from previous page...

Atom-1	Atom-2	Interatomic distance (Å)	Clash overlap (Å)
1:H:615:ASN:HB2	1:H:618:GLU:HB2	1.83	0.59
1:C:197:LYS:NZ	1:C:198:PRO:O	2.36	0.59
1:E:197:LYS:NZ	1:E:198:PRO:O	2.36	0.59
1:F:577:LYS:NZ	1:F:594:MET:O	2.24	0.59
1:B:86:SER:OG	1:B:224:ASP:OD1	2.20	0.59
1:G:197:LYS:NZ	1:G:198:PRO:O	2.36	0.59
1:A:197:LYS:NZ	1:A:198:PRO:O	2.36	0.59
1:F:197:LYS:NZ	1:F:198:PRO:O	2.36	0.59
1:H:197:LYS:NZ	1:H:198:PRO:O	2.36	0.59
1:C:615:ASN:HB2	1:C:618:GLU:HB2	1.84	0.59
1:A:621:MET:SD	1:H:514:ARG:NH1	2.76	0.59
1:E:86:SER:OG	1:E:224:ASP:OD1	2.20	0.58
1:G:89:GLU:OE1	1:G:255:TYR:OH	2.22	0.58
1:A:86:SER:OG	1:A:224:ASP:OD1	2.20	0.57
1:H:86:SER:OG	1:H:224:ASP:OD1	2.20	0.57
1:E:666:ALA:HA	1:E:671:ASN:HD22	1.70	0.57
1:D:666:ALA:HA	1:D:671:ASN:HD22	1.70	0.57
1:F:89:GLU:OE1	1:F:255:TYR:OH	2.22	0.57
1:C:89:GLU:OE1	1:C:255:TYR:OH	2.22	0.56
1:H:666:ALA:HA	1:H:671:ASN:HD22	1.70	0.56
1:A:666:ALA:HA	1:A:671:ASN:HD22	1.70	0.56
1:B:666:ALA:HA	1:B:671:ASN:HD22	1.70	0.56
1:F:666:ALA:HA	1:F:671:ASN:HD22	1.70	0.56
1:G:666:ALA:HA	1:G:671:ASN:HD22	1.70	0.56
1:C:666:ALA:HA	1:C:671:ASN:HD22	1.70	0.56
1:B:89:GLU:OE1	1:B:255:TYR:OH	2.22	0.56
1:D:89:GLU:OE1	1:D:255:TYR:OH	2.22	0.56
1:A:584:GLU:N	1:A:584:GLU:OE1	2.39	0.56
1:D:161:ASP:OD1	1:D:164:ASN:N	2.35	0.56
1:F:584:GLU:OE1	1:F:584:GLU:N	2.39	0.56
1:H:584:GLU:N	1:H:584:GLU:OE1	2.39	0.56
1:A:89:GLU:OE1	1:A:255:TYR:OH	2.22	0.55
1:C:584:GLU:N	1:C:584:GLU:OE1	2.39	0.55
1:B:514:ARG:NH2	1:C:618:GLU:OE2	2.38	0.55
1:D:584:GLU:N	1:D:584:GLU:OE1	2.39	0.55
1:E:89:GLU:OE1	1:E:255:TYR:OH	2.22	0.55
1:D:514:ARG:HD3	1:D:551:ILE:HG12	1.89	0.55
1:E:584:GLU:OE1	1:E:584:GLU:N	2.39	0.55
1:H:514:ARG:HD3	1:H:551:ILE:HG12	1.89	0.55
1:B:161:ASP:OD1	1:B:164:ASN:N	2.35	0.55
1:B:514:ARG:HD3	1:B:551:ILE:HG12	1.89	0.55

Continued on next page...

Continued from previous page...

Atom-1	Atom-2	Interatomic distance (Å)	Clash overlap (Å)
1:F:514:ARG:HD3	1:F:551:ILE:HG12	1.89	0.55
1:G:584:GLU:N	1:G:584:GLU:OE1	2.39	0.55
1:A:161:ASP:OD1	1:A:164:ASN:N	2.35	0.54
1:E:708:TYR:OH	1:F:564:ASP:OD2	2.23	0.54
1:C:103:ILE:HD13	1:C:213:ILE:HG12	1.90	0.54
1:H:89:GLU:OE1	1:H:255:TYR:OH	2.22	0.54
1:B:99:LEU:O	1:B:102:THR:OG1	2.24	0.54
1:B:103:ILE:HD13	1:B:213:ILE:HG12	1.90	0.54
1:A:103:ILE:HD13	1:A:213:ILE:HG12	1.90	0.54
1:C:161:ASP:OD1	1:C:164:ASN:N	2.35	0.54
1:A:142:LEU:HD23	1:A:153:PRO:HB2	1.91	0.53
1:D:215:ASP:OD1	1:D:216:LEU:N	2.42	0.53
1:E:103:ILE:HD13	1:E:213:ILE:HG12	1.90	0.53
1:A:514:ARG:HD3	1:A:551:ILE:HG12	1.89	0.53
1:E:142:LEU:HD23	1:E:153:PRO:HB2	1.90	0.53
1:E:514:ARG:HD3	1:E:551:ILE:HG12	1.89	0.53
1:F:99:LEU:O	1:F:102:THR:OG1	2.24	0.53
1:B:142:LEU:HD23	1:B:153:PRO:HB2	1.90	0.53
1:D:103:ILE:HD13	1:D:213:ILE:HG12	1.90	0.53
1:D:142:LEU:HD23	1:D:153:PRO:HB2	1.91	0.53
1:E:161:ASP:OD1	1:E:164:ASN:N	2.35	0.53
1:H:142:LEU:HD23	1:H:153:PRO:HB2	1.91	0.53
1:C:514:ARG:HD3	1:C:551:ILE:HG12	1.89	0.53
1:F:142:LEU:HD23	1:F:153:PRO:HB2	1.90	0.53
1:G:142:LEU:HD23	1:G:153:PRO:HB2	1.91	0.53
1:G:514:ARG:HD3	1:G:551:ILE:HG12	1.89	0.53
1:G:708:TYR:OH	1:H:564:ASP:OD2	2.23	0.53
1:E:440:VAL:HA	1:E:443:VAL:HG12	1.91	0.53
1:C:663:LEU:HD13	1:C:694:ILE:HD11	1.91	0.53
1:E:215:ASP:OD1	1:E:216:LEU:N	2.42	0.53
1:A:440:VAL:HA	1:A:443:VAL:HG12	1.91	0.53
1:B:584:GLU:N	1:B:584:GLU:OE1	2.39	0.53
1:C:215:ASP:OD1	1:C:216:LEU:N	2.42	0.53
1:D:131:LYS:HD3	1:D:132:PRO:HD2	1.91	0.53
1:E:663:LEU:HD13	1:E:694:ILE:HD11	1.91	0.53
1:F:440:VAL:HA	1:F:443:VAL:HG12	1.91	0.53
1:G:103:ILE:HD13	1:G:213:ILE:HG12	1.90	0.53
1:G:215:ASP:OD1	1:G:216:LEU:N	2.42	0.53
1:B:440:VAL:HA	1:B:443:VAL:HG12	1.91	0.53
1:C:142:LEU:HD23	1:C:153:PRO:HB2	1.90	0.53
1:C:440:VAL:HA	1:C:443:VAL:HG12	1.91	0.53

Continued on next page...

Continued from previous page...

Atom-1	Atom-2	Interatomic distance (Å)	Clash overlap (Å)
1:D:663:LEU:HD13	1:D:694:ILE:HD11	1.91	0.53
1:F:103:ILE:HD13	1:F:213:ILE:HG12	1.90	0.53
1:A:131:LYS:HD3	1:A:132:PRO:HD2	1.91	0.52
1:B:131:LYS:HD3	1:B:132:PRO:HD2	1.91	0.52
1:H:103:ILE:HD13	1:H:213:ILE:HG12	1.90	0.52
1:H:131:LYS:HD3	1:H:132:PRO:HD2	1.91	0.52
1:H:440:VAL:HA	1:H:443:VAL:HG12	1.91	0.52
1:A:514:ARG:NH2	1:B:618:GLU:OE2	2.42	0.52
1:A:708:TYR:OH	1:B:564:ASP:OD2	2.27	0.52
1:F:131:LYS:HD3	1:F:132:PRO:HD2	1.91	0.52
1:G:440:VAL:HA	1:G:443:VAL:HG12	1.91	0.52
1:H:215:ASP:OD1	1:H:216:LEU:N	2.42	0.52
1:D:440:VAL:HA	1:D:443:VAL:HG12	1.91	0.52
1:F:215:ASP:OD1	1:F:216:LEU:N	2.42	0.52
1:H:161:ASP:OD1	1:H:164:ASN:N	2.35	0.52
1:B:663:LEU:HD13	1:B:694:ILE:HD11	1.91	0.52
1:F:663:LEU:HD13	1:F:694:ILE:HD11	1.91	0.52
1:A:99:LEU:O	1:A:102:THR:OG1	2.24	0.52
1:C:131:LYS:HD3	1:C:132:PRO:HD2	1.91	0.52
1:A:663:LEU:HD13	1:A:694:ILE:HD11	1.91	0.52
1:E:131:LYS:HD3	1:E:132:PRO:HD2	1.91	0.52
1:A:215:ASP:OD1	1:A:216:LEU:N	2.42	0.52
1:F:161:ASP:OD1	1:F:164:ASN:N	2.35	0.52
1:G:131:LYS:HD3	1:G:132:PRO:HD2	1.91	0.52
1:C:51:ALA:HB3	1:C:424:PRO:HG3	1.93	0.51
1:C:707:ARG:NH1	1:C:708:TYR:O	2.44	0.51
1:E:99:LEU:O	1:E:102:THR:OG1	2.24	0.51
1:B:707:ARG:NH1	1:B:708:TYR:O	2.44	0.51
1:D:707:ARG:NH1	1:D:708:TYR:O	2.44	0.51
1:A:51:ALA:HB3	1:A:424:PRO:HG3	1.93	0.51
1:B:215:ASP:OD1	1:B:216:LEU:N	2.42	0.51
1:C:155:ILE:HD12	1:C:167:ILE:HG21	1.93	0.51
1:E:707:ARG:NH1	1:E:708:TYR:O	2.44	0.51
1:F:707:ARG:NH1	1:F:708:TYR:O	2.44	0.51
1:G:663:LEU:HD13	1:G:694:ILE:HD11	1.91	0.51
1:H:663:LEU:HD13	1:H:694:ILE:HD11	1.91	0.51
1:A:707:ARG:NH1	1:A:708:TYR:O	2.44	0.51
1:B:155:ILE:HD12	1:B:167:ILE:HG21	1.93	0.51
1:G:51:ALA:HB3	1:G:424:PRO:HG3	1.93	0.51
1:G:707:ARG:NH1	1:G:708:TYR:O	2.44	0.51
1:D:155:ILE:HD12	1:D:167:ILE:HG21	1.93	0.51

Continued on next page...

Continued from previous page...

Atom-1	Atom-2	Interatomic distance (Å)	Clash overlap (Å)
1:F:155:ILE:HD12	1:F:167:ILE:HG21	1.93	0.51
1:E:155:ILE:HD12	1:E:167:ILE:HG21	1.93	0.51
1:G:155:ILE:HD12	1:G:167:ILE:HG21	1.93	0.51
1:H:51:ALA:HB3	1:H:424:PRO:HG3	1.93	0.51
1:E:51:ALA:HB3	1:E:424:PRO:HG3	1.93	0.51
1:G:161:ASP:OD1	1:G:164:ASN:N	2.35	0.51
1:H:155:ILE:HD12	1:H:167:ILE:HG21	1.93	0.50
1:A:155:ILE:HD12	1:A:167:ILE:HG21	1.93	0.50
1:F:51:ALA:HB3	1:F:424:PRO:HG3	1.92	0.50
1:B:51:ALA:HB3	1:B:424:PRO:HG3	1.93	0.50
1:E:62:GLN:OE1	1:E:410:ARG:NE	2.38	0.50
1:H:707:ARG:NH1	1:H:708:TYR:O	2.44	0.50
1:B:62:GLN:OE1	1:B:410:ARG:NE	2.38	0.50
1:D:51:ALA:HB3	1:D:424:PRO:HG3	1.93	0.50
1:D:99:LEU:O	1:D:102:THR:OG1	2.24	0.50
1:F:666:ALA:HB2	1:F:676:ILE:HD11	1.94	0.50
1:G:666:ALA:HB2	1:G:676:ILE:HD11	1.94	0.50
1:F:245:SER:HB3	1:F:417:THR:HG23	1.94	0.49
1:G:496:LEU:HB2	1:G:499:VAL:HG22	1.94	0.49
1:H:666:ALA:HB2	1:H:676:ILE:HD11	1.94	0.49
1:C:666:ALA:HB2	1:C:676:ILE:HD11	1.94	0.49
1:H:99:LEU:O	1:H:102:THR:OG1	2.24	0.49
1:E:666:ALA:HB2	1:E:676:ILE:HD11	1.94	0.49
1:B:666:ALA:HB2	1:B:676:ILE:HD11	1.94	0.49
1:C:514:ARG:NH2	1:D:618:GLU:OE2	2.45	0.49
1:A:62:GLN:OE1	1:A:410:ARG:NE	2.38	0.49
1:F:496:LEU:HB2	1:F:499:VAL:HG22	1.95	0.49
1:A:565:LEU:HD21	1:A:582:LEU:HD23	1.95	0.49
1:B:565:LEU:HD21	1:B:582:LEU:HD23	1.95	0.49
1:D:666:ALA:HB2	1:D:676:ILE:HD11	1.94	0.49
1:H:496:LEU:HB2	1:H:499:VAL:HG22	1.95	0.49
1:G:544:SER:HB3	1:G:560:PHE:HE1	1.78	0.49
1:G:245:SER:HB3	1:G:417:THR:HG23	1.94	0.49
1:H:544:SER:HB3	1:H:560:PHE:HE1	1.78	0.49
1:B:245:SER:HB3	1:B:417:THR:HG23	1.94	0.49
1:B:708:TYR:OH	1:C:564:ASP:OD2	2.26	0.49
1:D:245:SER:HB3	1:D:417:THR:HG23	1.94	0.49
1:H:565:LEU:HD21	1:H:582:LEU:HD23	1.95	0.49
1:A:666:ALA:HB2	1:A:676:ILE:HD11	1.94	0.48
1:C:565:LEU:HD21	1:C:582:LEU:HD23	1.95	0.48
1:E:496:LEU:HB2	1:E:499:VAL:HG22	1.95	0.48

Continued on next page...

Continued from previous page...

Atom-1	Atom-2	Interatomic distance (Å)	Clash overlap (Å)
1:H:167:ILE:O	1:H:173:GLN:HA	2.13	0.48
1:A:544:SER:HB3	1:A:560:PHE:HE1	1.78	0.48
1:D:62:GLN:OE1	1:D:410:ARG:NE	2.38	0.48
1:H:245:SER:HB3	1:H:417:THR:HG23	1.94	0.48
1:A:245:SER:HB3	1:A:417:THR:HG23	1.94	0.48
1:B:167:ILE:O	1:B:173:GLN:HA	2.13	0.48
1:C:245:SER:HB3	1:C:417:THR:HG23	1.94	0.48
1:C:62:GLN:OE1	1:C:410:ARG:NE	2.38	0.48
1:C:496:LEU:HB2	1:C:499:VAL:HG22	1.94	0.48
1:A:116:TYR:HB3	1:A:121:GLY:HA3	1.95	0.48
1:B:143:PRO:HD3	1:B:187:ILE:CD1	2.44	0.48
1:C:167:ILE:O	1:C:173:GLN:HA	2.13	0.48
1:E:245:SER:HB3	1:E:417:THR:HG23	1.94	0.48
1:F:167:ILE:O	1:F:173:GLN:HA	2.13	0.48
1:A:496:LEU:HB2	1:A:499:VAL:HG22	1.94	0.48
1:D:143:PRO:HD3	1:D:187:ILE:CD1	2.44	0.48
1:D:577:LYS:HD2	1:D:577:LYS:O	2.14	0.48
1:F:544:SER:HB3	1:F:560:PHE:HE1	1.78	0.48
1:G:167:ILE:O	1:G:173:GLN:HA	2.13	0.48
1:G:565:LEU:HD21	1:G:582:LEU:HD23	1.95	0.48
1:D:496:LEU:HB2	1:D:499:VAL:HG22	1.95	0.48
1:G:529:LEU:HD11	1:G:663:LEU:HD12	1.96	0.48
1:A:167:ILE:O	1:A:173:GLN:HA	2.13	0.48
1:B:496:LEU:HB2	1:B:499:VAL:HG22	1.95	0.48
1:D:529:LEU:HD11	1:D:663:LEU:HD12	1.96	0.48
1:E:529:LEU:HD11	1:E:663:LEU:HD12	1.96	0.48
1:D:167:ILE:O	1:D:173:GLN:HA	2.13	0.48
1:E:599:VAL:HG12	1:E:602:GLY:H	1.78	0.48
1:A:143:PRO:HD3	1:A:187:ILE:CD1	2.44	0.47
1:D:565:LEU:HD21	1:D:582:LEU:HD23	1.95	0.47
1:D:586:LEU:O	1:D:624:ARG:NH1	2.48	0.47
1:E:116:TYR:HB3	1:E:121:GLY:HA3	1.96	0.47
1:F:565:LEU:HD21	1:F:582:LEU:HD23	1.95	0.47
1:F:599:VAL:HG12	1:F:602:GLY:H	1.78	0.47
1:B:544:SER:HB3	1:B:560:PHE:HE1	1.78	0.47
1:B:599:VAL:HG12	1:B:602:GLY:H	1.78	0.47
1:C:137:ILE:HG21	1:C:140:LEU:HB2	1.96	0.47
1:D:137:ILE:HG21	1:D:140:LEU:HB2	1.96	0.47
1:D:599:VAL:HG12	1:D:602:GLY:H	1.78	0.47
1:E:133:GLY:HA2	1:E:195:ASP:OD2	2.14	0.47
1:E:137:ILE:HG21	1:E:140:LEU:HB2	1.96	0.47

Continued on next page...

Continued from previous page...

Atom-1	Atom-2	Interatomic distance (Å)	Clash overlap (Å)
1:E:167:ILE:O	1:E:173:GLN:HA	2.13	0.47
1:G:577:LYS:HD2	1:G:577:LYS:O	2.14	0.47
1:H:133:GLY:HA2	1:H:195:ASP:OD2	2.14	0.47
1:H:137:ILE:HG21	1:H:140:LEU:HB2	1.96	0.47
1:A:133:GLY:HA2	1:A:195:ASP:OD2	2.14	0.47
1:A:599:VAL:HG12	1:A:602:GLY:H	1.79	0.47
1:B:137:ILE:HG21	1:B:140:LEU:HB2	1.97	0.47
1:D:519:PHE:O	1:D:522:MET:HG2	2.14	0.47
1:E:565:LEU:HD21	1:E:582:LEU:HD23	1.95	0.47
1:E:577:LYS:HD2	1:E:577:LYS:O	2.14	0.47
1:F:116:TYR:HB3	1:F:121:GLY:HA3	1.96	0.47
1:F:577:LYS:HD2	1:F:577:LYS:O	2.14	0.47
1:H:143:PRO:HD3	1:H:187:ILE:CD1	2.44	0.47
1:A:586:LEU:O	1:A:624:ARG:NH1	2.48	0.47
1:C:599:VAL:HG12	1:C:602:GLY:H	1.78	0.47
1:F:40:PHE:CE2	1:F:440:VAL:HG11	2.46	0.47
1:F:137:ILE:HG21	1:F:140:LEU:HB2	1.96	0.47
1:G:137:ILE:HG21	1:G:140:LEU:HB2	1.96	0.47
1:A:137:ILE:HG21	1:A:140:LEU:HB2	1.96	0.47
1:A:140:LEU:HD11	1:A:142:LEU:HD12	1.97	0.47
1:A:519:PHE:O	1:A:522:MET:HG2	2.14	0.47
1:C:143:PRO:HD3	1:C:187:ILE:CD1	2.44	0.47
1:A:577:LYS:HD2	1:A:577:LYS:O	2.14	0.47
1:B:116:TYR:HB3	1:B:121:GLY:HA3	1.96	0.47
1:B:586:LEU:O	1:B:624:ARG:NH1	2.48	0.47
1:C:140:LEU:HD11	1:C:142:LEU:HD12	1.97	0.47
1:D:133:GLY:HA2	1:D:195:ASP:OD2	2.14	0.47
1:E:519:PHE:O	1:E:522:MET:HG2	2.14	0.47
1:E:544:SER:HB3	1:E:560:PHE:HE1	1.78	0.47
1:F:133:GLY:HA2	1:F:195:ASP:OD2	2.14	0.47
1:F:529:LEU:HD11	1:F:663:LEU:HD12	1.96	0.47
1:F:586:LEU:O	1:F:624:ARG:NH1	2.48	0.47
1:G:143:PRO:HD3	1:G:187:ILE:CD1	2.44	0.47
1:G:586:LEU:O	1:G:624:ARG:NH1	2.48	0.47
1:H:519:PHE:O	1:H:522:MET:HG2	2.14	0.47
1:H:599:VAL:HG12	1:H:602:GLY:H	1.78	0.47
1:B:577:LYS:HD2	1:B:577:LYS:O	2.14	0.47
1:C:116:TYR:HB3	1:C:121:GLY:HA3	1.96	0.47
1:D:544:SER:HB3	1:D:560:PHE:HE1	1.78	0.47
1:E:143:PRO:HD3	1:E:187:ILE:CD1	2.44	0.47
1:F:143:PRO:HD3	1:F:187:ILE:CD1	2.44	0.47

Continued on next page...

Continued from previous page...

Atom-1	Atom-2	Interatomic distance (Å)	Clash overlap (Å)
1:F:519:PHE:O	1:F:522:MET:HG2	2.14	0.47
1:G:116:TYR:HB3	1:G:121:GLY:HA3	1.96	0.47
1:H:577:LYS:HD2	1:H:577:LYS:O	2.14	0.47
1:E:40:PHE:CE2	1:E:440:VAL:HG11	2.46	0.47
1:H:586:LEU:O	1:H:624:ARG:NH1	2.48	0.47
1:B:133:GLY:HA2	1:B:195:ASP:OD2	2.14	0.47
1:B:519:PHE:O	1:B:522:MET:HG2	2.14	0.47
1:D:708:TYR:OH	1:E:564:ASP:OD2	2.29	0.47
1:B:165:TYR:CE1	1:B:167:ILE:HD11	2.50	0.47
1:C:529:LEU:HD11	1:C:663:LEU:HD12	1.96	0.47
1:D:116:TYR:HB3	1:D:121:GLY:HA3	1.96	0.47
1:H:116:TYR:HB3	1:H:121:GLY:HA3	1.96	0.47
1:A:529:LEU:HD11	1:A:663:LEU:HD12	1.96	0.46
1:B:529:LEU:HD11	1:B:663:LEU:HD12	1.96	0.46
1:C:133:GLY:HA2	1:C:195:ASP:OD2	2.14	0.46
1:C:577:LYS:HD2	1:C:577:LYS:O	2.14	0.46
1:E:140:LEU:HD11	1:E:142:LEU:HD12	1.97	0.46
1:A:165:TYR:CE1	1:A:167:ILE:HD11	2.50	0.46
1:C:519:PHE:O	1:C:522:MET:HG2	2.14	0.46
1:G:519:PHE:O	1:G:522:MET:HG2	2.14	0.46
1:C:165:TYR:CE1	1:C:167:ILE:HD11	2.50	0.46
1:C:544:SER:HB3	1:C:560:PHE:HE1	1.78	0.46
1:G:133:GLY:HA2	1:G:195:ASP:OD2	2.14	0.46
1:G:140:LEU:HD11	1:G:142:LEU:HD12	1.97	0.46
1:H:529:LEU:HD11	1:H:663:LEU:HD12	1.96	0.46
1:D:165:TYR:CE1	1:D:167:ILE:HD11	2.50	0.46
1:E:168:ASN:HB3	1:E:173:GLN:HG2	1.98	0.46
1:G:599:VAL:HG12	1:G:602:GLY:H	1.79	0.46
1:C:586:LEU:O	1:C:624:ARG:NH1	2.47	0.46
1:D:117:PHE:CG	1:D:118:PRO:HD3	2.51	0.46
1:D:168:ASN:HB3	1:D:173:GLN:HG2	1.98	0.46
1:G:504:ASP:OD1	1:G:505:LEU:N	2.49	0.46
1:C:168:ASN:HB3	1:C:173:GLN:HG2	1.98	0.46
1:E:50:LEU:HD13	1:E:120:ILE:HB	1.98	0.46
1:F:117:PHE:CG	1:F:118:PRO:HD3	2.51	0.46
1:F:504:ASP:OD1	1:F:505:LEU:N	2.49	0.46
1:B:117:PHE:CG	1:B:118:PRO:HD3	2.51	0.46
1:C:117:PHE:CG	1:C:118:PRO:HD3	2.51	0.46
1:E:504:ASP:OD1	1:E:505:LEU:N	2.49	0.46
1:E:586:LEU:O	1:E:624:ARG:NH1	2.48	0.46
1:F:50:LEU:HD13	1:F:120:ILE:HB	1.98	0.46

Continued on next page...

Continued from previous page...

Atom-1	Atom-2	Interatomic distance (Å)	Clash overlap (Å)
1:G:99:LEU:O	1:G:102:THR:OG1	2.24	0.46
1:A:618:GLU:OE2	1:H:514:ARG:NH2	2.49	0.46
1:F:708:TYR:OH	1:G:564:ASP:OD2	2.31	0.46
1:H:140:LEU:HD11	1:H:142:LEU:HD12	1.97	0.46
1:A:504:ASP:OD1	1:A:505:LEU:N	2.49	0.46
1:B:140:LEU:HD11	1:B:142:LEU:HD12	1.97	0.46
1:D:504:ASP:OD1	1:D:505:LEU:N	2.49	0.46
1:A:115:LYS:HB3	1:A:201:GLN:HB2	1.99	0.46
1:A:117:PHE:CG	1:A:118:PRO:HD3	2.51	0.46
1:B:504:ASP:OD1	1:B:505:LEU:N	2.49	0.46
1:C:50:LEU:HD13	1:C:120:ILE:HB	1.98	0.46
1:D:50:LEU:HD13	1:D:120:ILE:HB	1.98	0.46
1:E:165:TYR:CE1	1:E:167:ILE:HD11	2.50	0.46
1:F:168:ASN:HB3	1:F:173:GLN:HG2	1.98	0.46
1:G:115:LYS:HB3	1:G:201:GLN:HB2	1.98	0.46
1:G:165:TYR:CE1	1:G:167:ILE:HD11	2.50	0.46
1:H:165:TYR:CE1	1:H:167:ILE:HD11	2.50	0.46
1:C:99:LEU:O	1:C:102:THR:OG1	2.24	0.45
1:G:50:LEU:HD13	1:G:120:ILE:HB	1.98	0.45
1:B:168:ASN:HB3	1:B:173:GLN:HG2	1.98	0.45
1:C:504:ASP:OD1	1:C:505:LEU:N	2.49	0.45
1:E:117:PHE:CG	1:E:118:PRO:HD3	2.51	0.45
1:G:117:PHE:CG	1:G:118:PRO:HD3	2.51	0.45
1:H:50:LEU:HD13	1:H:120:ILE:HB	1.98	0.45
1:A:99:LEU:O	1:A:103:ILE:HD12	2.17	0.45
1:D:140:LEU:HD11	1:D:142:LEU:HD12	1.97	0.45
1:E:99:LEU:O	1:E:103:ILE:HD12	2.17	0.45
1:H:99:LEU:O	1:H:103:ILE:HD12	2.17	0.45
1:H:117:PHE:CG	1:H:118:PRO:HD3	2.51	0.45
1:B:50:LEU:HD13	1:B:120:ILE:HB	1.98	0.45
1:B:619:LEU:HD23	1:B:619:LEU:HA	1.84	0.45
1:F:165:TYR:CE1	1:F:167:ILE:HD11	2.50	0.45
1:H:573:MET:HE3	1:H:574:PHE:HE1	1.82	0.45
1:A:50:LEU:HD13	1:A:120:ILE:HB	1.98	0.45
1:C:115:LYS:HB3	1:C:201:GLN:HB2	1.98	0.45
1:D:99:LEU:O	1:D:103:ILE:HD12	2.17	0.45
1:H:168:ASN:HB3	1:H:173:GLN:HG2	1.98	0.45
1:F:140:LEU:HD11	1:F:142:LEU:HD12	1.97	0.45
1:A:573:MET:HE3	1:A:574:PHE:HE1	1.82	0.45
1:D:164:ASN:ND2	1:D:176:GLY:O	2.50	0.45
1:B:99:LEU:O	1:B:103:ILE:HD12	2.17	0.45

Continued on next page...

Continued from previous page...

Atom-1	Atom-2	Interatomic distance (Å)	Clash overlap (Å)
1:C:708:TYR:OH	1:D:564:ASP:OD2	2.30	0.45
1:F:99:LEU:O	1:F:103:ILE:HD12	2.17	0.45
1:G:143:PRO:HD3	1:G:187:ILE:HD13	1.99	0.45
1:G:168:ASN:HB3	1:G:173:GLN:HG2	1.98	0.45
1:H:504:ASP:OD1	1:H:505:LEU:N	2.49	0.45
1:A:168:ASN:HB3	1:A:173:GLN:HG2	1.98	0.45
1:G:573:MET:HE3	1:G:574:PHE:HE1	1.82	0.45
1:G:619:LEU:HD23	1:G:619:LEU:HA	1.84	0.45
1:E:115:LYS:HB3	1:E:201:GLN:HB2	1.98	0.44
1:E:164:ASN:ND2	1:E:176:GLY:O	2.50	0.44
1:F:143:PRO:HD3	1:F:187:ILE:HD13	1.99	0.44
1:H:143:PRO:HD3	1:H:187:ILE:HD13	1.99	0.44
1:C:164:ASN:ND2	1:C:176:GLY:O	2.50	0.44
1:G:99:LEU:O	1:G:103:ILE:HD12	2.17	0.44
1:H:115:LYS:HB3	1:H:201:GLN:HB2	1.98	0.44
1:A:143:PRO:HD3	1:A:187:ILE:HD13	1.99	0.44
1:B:115:LYS:HB3	1:B:201:GLN:HB2	1.98	0.44
1:B:164:ASN:ND2	1:B:176:GLY:O	2.50	0.44
1:D:573:MET:HE3	1:D:574:PHE:HE1	1.82	0.44
1:H:239:ASP:OD1	1:H:239:ASP:N	2.51	0.44
1:H:696:ASN:OD1	1:H:697:GLY:N	2.51	0.44
1:B:696:ASN:OD1	1:B:697:GLY:N	2.51	0.44
1:C:477:TRP:CH2	1:C:501:ASN:HB2	2.53	0.44
1:C:696:ASN:OD1	1:C:697:GLY:N	2.51	0.44
1:E:143:PRO:HD3	1:E:187:ILE:HD13	1.99	0.44
1:B:477:TRP:CH2	1:B:501:ASN:HB2	2.53	0.44
1:A:477:TRP:CH2	1:A:501:ASN:HB2	2.53	0.44
1:F:115:LYS:HB3	1:F:201:GLN:HB2	1.98	0.44
1:E:110:ILE:HG12	1:E:140:LEU:HD23	2.00	0.44
1:E:573:MET:HE3	1:E:574:PHE:HE1	1.82	0.44
1:F:110:ILE:HG12	1:F:140:LEU:HD23	2.00	0.44
1:G:477:TRP:CH2	1:G:501:ASN:HB2	2.53	0.44
1:G:696:ASN:OD1	1:G:697:GLY:N	2.51	0.44
1:H:477:TRP:CH2	1:H:501:ASN:HB2	2.53	0.44
1:A:40:PHE:CE2	1:A:440:VAL:HG11	2.46	0.44
1:A:564:ASP:OD2	1:H:708:TYR:OH	2.33	0.44
1:C:99:LEU:O	1:C:103:ILE:HD12	2.17	0.44
1:C:573:MET:HE3	1:C:574:PHE:HE1	1.82	0.44
1:D:696:ASN:OD1	1:D:697:GLY:N	2.51	0.44
1:F:22:VAL:O	1:F:26:LEU:HG	2.18	0.44
1:G:110:ILE:HG12	1:G:140:LEU:HD23	2.00	0.44

Continued on next page...

Continued from previous page...

Atom-1	Atom-2	Interatomic distance (Å)	Clash overlap (Å)
1:D:110:ILE:HG12	1:D:140:LEU:HD23	2.00	0.43
1:D:115:LYS:HB3	1:D:201:GLN:HB2	1.98	0.43
1:E:696:ASN:OD1	1:E:697:GLY:N	2.51	0.43
1:F:18:ASP:O	1:F:22:VAL:HG23	2.18	0.43
1:F:477:TRP:CH2	1:F:501:ASN:HB2	2.53	0.43
1:F:573:MET:HE3	1:F:574:PHE:HE1	1.82	0.43
1:B:143:PRO:HD3	1:B:187:ILE:HD13	1.99	0.43
1:D:22:VAL:O	1:D:26:LEU:HG	2.18	0.43
1:D:477:TRP:CH2	1:D:501:ASN:HB2	2.53	0.43
1:E:63:ILE:O	1:E:230:GLY:HA3	2.19	0.43
1:G:164:ASN:ND2	1:G:176:GLY:O	2.50	0.43
1:H:164:ASN:ND2	1:H:176:GLY:O	2.50	0.43
1:A:164:ASN:ND2	1:A:176:GLY:O	2.50	0.43
1:E:18:ASP:O	1:E:22:VAL:HG23	2.19	0.43
1:F:571:HIS:O	1:F:576:HIS:ND1	2.50	0.43
1:G:239:ASP:OD1	1:G:239:ASP:N	2.51	0.43
1:G:243:ARG:O	1:G:247:ILE:HG13	2.18	0.43
1:H:243:ARG:O	1:H:247:ILE:HG13	2.18	0.43
1:B:63:ILE:O	1:B:230:GLY:HA3	2.19	0.43
1:B:573:MET:HE3	1:B:574:PHE:HE1	1.82	0.43
1:C:110:ILE:HG12	1:C:140:LEU:HD23	2.00	0.43
1:D:86:SER:HA	1:D:89:GLU:HG2	2.01	0.43
1:D:143:PRO:HD3	1:D:187:ILE:HD13	1.99	0.43
1:E:22:VAL:O	1:E:26:LEU:HG	2.18	0.43
1:F:140:LEU:HD11	1:F:142:LEU:CD1	2.49	0.43
1:G:22:VAL:O	1:G:26:LEU:HG	2.18	0.43
1:A:18:ASP:O	1:A:22:VAL:HG23	2.18	0.43
1:B:22:VAL:O	1:B:26:LEU:HG	2.18	0.43
1:B:110:ILE:HG12	1:B:140:LEU:HD23	2.00	0.43
1:C:63:ILE:O	1:C:230:GLY:HA3	2.19	0.43
1:C:86:SER:HA	1:C:89:GLU:HG2	2.01	0.43
1:C:239:ASP:N	1:C:239:ASP:OD1	2.51	0.43
1:D:40:PHE:CE2	1:D:440:VAL:HG11	2.46	0.43
1:F:164:ASN:ND2	1:F:176:GLY:O	2.50	0.43
1:G:86:SER:HA	1:G:89:GLU:HG2	2.01	0.43
1:H:22:VAL:O	1:H:26:LEU:HG	2.18	0.43
1:H:110:ILE:HG12	1:H:140:LEU:HD23	2.00	0.43
1:A:22:VAL:O	1:A:26:LEU:HG	2.18	0.43
1:A:110:ILE:HG12	1:A:140:LEU:HD23	2.00	0.43
1:A:696:ASN:OD1	1:A:697:GLY:N	2.51	0.43
1:B:18:ASP:O	1:B:22:VAL:HG23	2.19	0.43

Continued on next page...

Continued from previous page...

Atom-1	Atom-2	Interatomic distance (Å)	Clash overlap (Å)
1:B:227:LYS:HB2	1:B:227:LYS:HE2	1.90	0.43
1:B:243:ARG:O	1:B:247:ILE:HG13	2.18	0.43
1:C:22:VAL:O	1:C:26:LEU:HG	2.18	0.43
1:C:141:TYR:N	1:C:188:SER:O	2.52	0.43
1:D:141:TYR:N	1:D:188:SER:O	2.52	0.43
1:E:141:TYR:N	1:E:188:SER:O	2.52	0.43
1:E:243:ARG:O	1:E:247:ILE:HG13	2.18	0.43
1:E:477:TRP:CH2	1:E:501:ASN:HB2	2.53	0.43
1:F:86:SER:HA	1:F:89:GLU:HG2	2.01	0.43
1:G:140:LEU:HD11	1:G:142:LEU:CD1	2.49	0.43
1:B:557:LYS:HE2	1:B:557:LYS:HB3	1.81	0.43
1:C:619:LEU:HD23	1:C:619:LEU:HA	1.84	0.43
1:G:18:ASP:O	1:G:22:VAL:HG23	2.19	0.43
1:B:141:TYR:N	1:B:188:SER:O	2.52	0.43
1:C:579:ASP:OD1	1:C:579:ASP:N	2.52	0.43
1:E:140:LEU:HD11	1:E:142:LEU:CD1	2.49	0.43
1:C:143:PRO:HD3	1:C:187:ILE:HD13	1.99	0.43
1:D:579:ASP:N	1:D:579:ASP:OD1	2.52	0.43
1:E:615:ASN:OD1	1:E:615:ASN:N	2.52	0.43
1:F:63:ILE:O	1:F:230:GLY:HA3	2.19	0.43
1:F:696:ASN:OD1	1:F:697:GLY:N	2.51	0.43
1:H:140:LEU:HD11	1:H:142:LEU:CD1	2.49	0.43
1:H:141:TYR:N	1:H:188:SER:O	2.52	0.43
1:H:571:HIS:O	1:H:576:HIS:ND1	2.50	0.43
1:A:243:ARG:O	1:A:247:ILE:HG13	2.18	0.43
1:B:86:SER:HA	1:B:89:GLU:HG2	2.01	0.43
1:B:579:ASP:N	1:B:579:ASP:OD1	2.52	0.43
1:E:86:SER:HA	1:E:89:GLU:HG2	2.01	0.43
1:F:141:TYR:N	1:F:188:SER:O	2.52	0.43
1:F:239:ASP:OD1	1:F:239:ASP:N	2.51	0.43
1:H:86:SER:HA	1:H:89:GLU:HG2	2.01	0.43
1:D:18:ASP:O	1:D:22:VAL:HG23	2.18	0.42
1:D:243:ARG:O	1:D:247:ILE:HG13	2.18	0.42
1:D:615:ASN:N	1:D:615:ASN:OD1	2.52	0.42
1:G:141:TYR:N	1:G:188:SER:O	2.52	0.42
1:C:243:ARG:O	1:C:247:ILE:HG13	2.18	0.42
1:D:477:TRP:CZ2	1:D:501:ASN:HB2	2.55	0.42
1:D:496:LEU:HD23	1:D:496:LEU:HA	1.89	0.42
1:F:243:ARG:O	1:F:247:ILE:HG13	2.18	0.42
1:A:63:ILE:O	1:A:230:GLY:HA3	2.19	0.42
1:B:140:LEU:HD11	1:B:142:LEU:CD1	2.49	0.42

Continued on next page...

Continued from previous page...

Atom-1	Atom-2	Interatomic distance (Å)	Clash overlap (Å)
1:B:496:LEU:HD23	1:B:496:LEU:HA	1.89	0.42
1:C:140:LEU:HD11	1:C:142:LEU:CD1	2.49	0.42
1:C:571:HIS:O	1:C:576:HIS:ND1	2.50	0.42
1:D:233:THR:HG23	1:D:233:THR:O	2.20	0.42
1:D:239:ASP:OD1	1:D:239:ASP:N	2.51	0.42
1:G:37:THR:HG22	1:G:437:GLY:C	2.44	0.42
1:G:571:HIS:O	1:G:576:HIS:ND1	2.50	0.42
1:A:579:ASP:OD1	1:A:579:ASP:N	2.52	0.42
1:B:233:THR:HG23	1:B:233:THR:O	2.20	0.42
1:C:477:TRP:CZ2	1:C:501:ASN:HB2	2.54	0.42
1:C:557:LYS:HB3	1:C:557:LYS:HE2	1.81	0.42
1:D:63:ILE:O	1:D:230:GLY:HA3	2.19	0.42
1:D:140:LEU:HD11	1:D:142:LEU:CD1	2.49	0.42
1:G:615:ASN:N	1:G:615:ASN:OD1	2.52	0.42
1:H:117:PHE:CD2	1:H:118:PRO:HD3	2.55	0.42
1:A:86:SER:HA	1:A:89:GLU:HG2	2.01	0.42
1:A:141:TYR:N	1:A:188:SER:O	2.52	0.42
1:A:233:THR:O	1:A:233:THR:HG23	2.20	0.42
1:A:571:HIS:O	1:A:576:HIS:ND1	2.50	0.42
1:B:117:PHE:CD2	1:B:118:PRO:HD3	2.55	0.42
1:C:37:THR:HG22	1:C:437:GLY:C	2.44	0.42
1:C:233:THR:HG23	1:C:233:THR:O	2.20	0.42
1:C:615:ASN:OD1	1:C:615:ASN:N	2.52	0.42
1:E:477:TRP:CZ2	1:E:501:ASN:HB2	2.55	0.42
1:F:615:ASN:OD1	1:F:615:ASN:N	2.52	0.42
1:G:63:ILE:O	1:G:230:GLY:HA3	2.19	0.42
1:H:18:ASP:O	1:H:22:VAL:HG23	2.18	0.42
1:H:63:ILE:O	1:H:230:GLY:HA3	2.19	0.42
1:A:517:LEU:HD23	1:A:517:LEU:HA	1.94	0.42
1:H:37:THR:HG22	1:H:437:GLY:C	2.44	0.42
1:H:233:THR:HG23	1:H:233:THR:O	2.20	0.42
1:B:615:ASN:N	1:B:615:ASN:OD1	2.52	0.42
1:C:117:PHE:CD2	1:C:118:PRO:HD3	2.55	0.42
1:C:127:LEU:HD23	1:C:127:LEU:HA	1.88	0.42
1:E:226:GLY:C	1:E:228:ASP:H	2.28	0.42
1:F:117:PHE:CD2	1:F:118:PRO:HD3	2.55	0.42
1:F:514:ARG:NH2	1:G:618:GLU:OE2	2.52	0.42
1:F:579:ASP:OD1	1:F:579:ASP:N	2.52	0.42
1:G:185:LYS:HB2	1:G:185:LYS:HE3	1.80	0.42
1:H:579:ASP:OD1	1:H:579:ASP:N	2.52	0.42
1:A:117:PHE:CD2	1:A:118:PRO:HD3	2.55	0.42

Continued on next page...

Continued from previous page...

Atom-1	Atom-2	Interatomic distance (Å)	Clash overlap (Å)
1:A:140:LEU:HD11	1:A:142:LEU:CD1	2.49	0.42
1:C:18:ASP:O	1:C:22:VAL:HG23	2.18	0.42
1:C:664:LEU:HD23	1:C:664:LEU:HA	1.93	0.42
1:F:226:GLY:C	1:F:228:ASP:H	2.28	0.42
1:H:615:ASN:OD1	1:H:615:ASN:N	2.52	0.42
1:B:37:THR:HG22	1:B:437:GLY:C	2.44	0.42
1:D:117:PHE:CD2	1:D:118:PRO:HD3	2.55	0.42
1:E:37:THR:HG22	1:E:437:GLY:C	2.44	0.42
1:E:557:LYS:HB3	1:E:557:LYS:HE2	1.81	0.42
1:G:579:ASP:OD1	1:G:579:ASP:N	2.52	0.42
1:H:183:ASN:HA	1:H:187:ILE:O	2.20	0.42
1:B:127:LEU:HD23	1:B:127:LEU:HA	1.88	0.42
1:B:477:TRP:CZ2	1:B:501:ASN:HB2	2.54	0.42
1:C:139:ARG:HH12	1:C:141:TYR:HB2	1.85	0.42
1:E:233:THR:HG23	1:E:233:THR:O	2.20	0.42
1:E:239:ASP:OD1	1:E:239:ASP:N	2.51	0.42
1:G:117:PHE:CD2	1:G:118:PRO:HD3	2.55	0.42
1:G:183:ASN:HA	1:G:187:ILE:O	2.20	0.42
1:A:183:ASN:HA	1:A:187:ILE:O	2.20	0.41
1:A:477:TRP:CZ2	1:A:501:ASN:HB2	2.54	0.41
1:C:197:LYS:HA	1:C:197:LYS:HD2	1.94	0.41
1:F:37:THR:HG22	1:F:437:GLY:C	2.44	0.41
1:F:477:TRP:CZ2	1:F:501:ASN:HB2	2.54	0.41
1:H:241:PRO:O	1:H:417:THR:HG21	2.20	0.41
1:A:615:ASN:OD1	1:A:615:ASN:N	2.52	0.41
1:B:241:PRO:O	1:B:417:THR:HG21	2.20	0.41
1:C:185:LYS:HE3	1:C:185:LYS:HB2	1.81	0.41
1:D:139:ARG:NH1	1:D:140:LEU:O	2.54	0.41
1:E:117:PHE:CD2	1:E:118:PRO:HD3	2.55	0.41
1:E:139:ARG:NH1	1:E:140:LEU:O	2.53	0.41
1:H:641:ILE:HG21	1:H:655:ILE:HG21	2.02	0.41
1:A:139:ARG:HH12	1:A:141:TYR:HB2	1.85	0.41
1:B:17:ILE:HD12	1:B:17:ILE:HA	1.94	0.41
1:D:37:THR:HG22	1:D:437:GLY:C	2.44	0.41
1:D:61:ILE:HB	1:D:232:LEU:HB2	2.03	0.41
1:D:619:LEU:HA	1:D:619:LEU:HD23	1.84	0.41
1:F:139:ARG:NH1	1:F:140:LEU:O	2.54	0.41
1:G:17:ILE:HD12	1:G:17:ILE:HA	1.94	0.41
1:G:139:ARG:HH12	1:G:141:TYR:HB2	1.85	0.41
1:G:514:ARG:NH2	1:H:618:GLU:OE2	2.53	0.41
1:H:226:GLY:C	1:H:228:ASP:H	2.28	0.41

Continued on next page...

Continued from previous page...

Atom-1	Atom-2	Interatomic distance (Å)	Clash overlap (Å)
1:A:36:ILE:O	1:A:39:VAL:HG12	2.21	0.41
1:A:37:THR:HG22	1:A:437:GLY:C	2.44	0.41
1:A:226:GLY:C	1:A:228:ASP:H	2.28	0.41
1:A:496:LEU:HD23	1:A:496:LEU:HA	1.89	0.41
1:A:664:LEU:HD23	1:A:664:LEU:HA	1.93	0.41
1:B:61:ILE:HB	1:B:232:LEU:HB2	2.03	0.41
1:B:139:ARG:HH12	1:B:141:TYR:HB2	1.85	0.41
1:C:40:PHE:CE2	1:C:440:VAL:HG11	2.46	0.41
1:C:224:ASP:O	1:C:225:LEU:HG	2.21	0.41
1:C:641:ILE:HG21	1:C:655:ILE:HG21	2.02	0.41
1:D:226:GLY:C	1:D:228:ASP:H	2.28	0.41
1:E:139:ARG:HH12	1:E:141:TYR:HB2	1.85	0.41
1:E:579:ASP:OD1	1:E:579:ASP:N	2.52	0.41
1:G:233:THR:HG23	1:G:233:THR:O	2.20	0.41
1:G:477:TRP:CZ2	1:G:501:ASN:HB2	2.55	0.41
1:C:226:GLY:C	1:C:228:ASP:H	2.28	0.41
1:C:496:LEU:HD23	1:C:496:LEU:HA	1.89	0.41
1:D:571:HIS:O	1:D:576:HIS:ND1	2.50	0.41
1:F:641:ILE:HG21	1:F:655:ILE:HG21	2.02	0.41
1:H:40:PHE:CE2	1:H:440:VAL:HG11	2.46	0.41
1:H:477:TRP:CZ2	1:H:501:ASN:HB2	2.55	0.41
1:A:61:ILE:HB	1:A:232:LEU:HB2	2.03	0.41
1:B:37:THR:O	1:B:41:THR:HG23	2.21	0.41
1:B:183:ASN:HA	1:B:187:ILE:O	2.20	0.41
1:D:183:ASN:HA	1:D:187:ILE:O	2.20	0.41
1:F:183:ASN:HA	1:F:187:ILE:O	2.20	0.41
1:G:36:ILE:O	1:G:39:VAL:HG12	2.21	0.41
1:H:139:ARG:HH12	1:H:141:TYR:HB2	1.85	0.41
1:H:517:LEU:HD23	1:H:517:LEU:HA	1.94	0.41
1:A:127:LEU:HD23	1:A:127:LEU:HA	1.88	0.41
1:A:224:ASP:O	1:A:225:LEU:HG	2.21	0.41
1:B:226:GLY:C	1:B:228:ASP:H	2.28	0.41
1:B:641:ILE:HG21	1:B:655:ILE:HG21	2.02	0.41
1:E:61:ILE:HB	1:E:232:LEU:HB2	2.03	0.41
1:E:131:LYS:NZ	1:F:148:ILE:HD11	2.35	0.41
1:F:61:ILE:HB	1:F:232:LEU:HB2	2.03	0.41
1:G:139:ARG:NH1	1:G:140:LEU:O	2.54	0.41
1:G:226:GLY:C	1:G:228:ASP:H	2.28	0.41
1:B:36:ILE:O	1:B:39:VAL:HG12	2.21	0.41
1:B:40:PHE:CE2	1:B:440:VAL:HG11	2.46	0.41
1:C:37:THR:O	1:C:41:THR:HG23	2.21	0.41

Continued on next page...

Continued from previous page...

Atom-1	Atom-2	Interatomic distance (Å)	Clash overlap (Å)
1:C:61:ILE:HB	1:C:232:LEU:HB2	2.03	0.41
1:D:536:PRO:O	1:D:537:SER:OG	2.30	0.41
1:E:701:LYS:HE2	1:E:701:LYS:HB3	1.92	0.41
1:H:61:ILE:HB	1:H:232:LEU:HB2	2.03	0.41
1:A:36:ILE:HA	1:A:39:VAL:HG12	2.03	0.41
1:A:37:THR:O	1:A:41:THR:HG23	2.21	0.41
1:A:139:ARG:NH1	1:A:140:LEU:O	2.54	0.41
1:A:536:PRO:O	1:A:537:SER:OG	2.30	0.41
1:B:571:HIS:O	1:B:576:HIS:ND1	2.50	0.41
1:C:183:ASN:HA	1:C:187:ILE:O	2.20	0.41
1:D:127:LEU:HD23	1:D:127:LEU:HA	1.88	0.41
1:D:557:LYS:HB3	1:D:557:LYS:HE2	1.81	0.41
1:D:641:ILE:HG21	1:D:655:ILE:HG21	2.02	0.41
1:E:17:ILE:HD12	1:E:17:ILE:HA	1.94	0.41
1:E:224:ASP:O	1:E:225:LEU:HG	2.21	0.41
1:E:571:HIS:O	1:E:576:HIS:ND1	2.50	0.41
1:F:139:ARG:HH12	1:F:141:TYR:HB2	1.85	0.41
1:F:233:THR:O	1:F:233:THR:HG23	2.20	0.41
1:G:61:ILE:HB	1:G:232:LEU:HB2	2.03	0.41
1:G:224:ASP:O	1:G:225:LEU:HG	2.21	0.41
1:G:241:PRO:O	1:G:417:THR:HG21	2.20	0.41
1:H:36:ILE:O	1:H:39:VAL:HG12	2.21	0.41
1:H:37:THR:O	1:H:41:THR:HG23	2.21	0.41
1:H:527:ASN:OD1	1:H:527:ASN:N	2.53	0.41
1:D:37:THR:O	1:D:41:THR:HG23	2.21	0.41
1:H:224:ASP:O	1:H:225:LEU:HG	2.21	0.41
1:H:557:LYS:HE2	1:H:557:LYS:HB3	1.81	0.41
1:A:185:LYS:HB2	1:A:185:LYS:HE3	1.80	0.40
1:C:36:ILE:O	1:C:39:VAL:HG12	2.21	0.40
1:C:241:PRO:O	1:C:417:THR:HG21	2.20	0.40
1:D:139:ARG:HH12	1:D:141:TYR:HB2	1.85	0.40
1:F:36:ILE:HA	1:F:39:VAL:HG12	2.03	0.40
1:F:36:ILE:O	1:F:39:VAL:HG12	2.21	0.40
1:F:62:GLN:O	1:F:410:ARG:N	2.50	0.40
1:G:641:ILE:HG21	1:G:655:ILE:HG21	2.02	0.40
1:H:36:ILE:HA	1:H:39:VAL:HG12	2.03	0.40
1:B:224:ASP:O	1:B:225:LEU:HG	2.21	0.40
1:C:36:ILE:HA	1:C:39:VAL:HG12	2.03	0.40
1:E:183:ASN:HA	1:E:187:ILE:O	2.20	0.40
1:E:197:LYS:HA	1:E:197:LYS:HD2	1.94	0.40
1:E:643:THR:HG22	1:E:655:ILE:HD13	2.03	0.40

Continued on next page...

Continued from previous page...

Atom-1	Atom-2	Interatomic distance (Å)	Clash overlap (Å)
1:F:224:ASP:O	1:F:225:LEU:HG	2.21	0.40
1:F:557:LYS:HB3	1:F:557:LYS:HE2	1.81	0.40
1:F:619:LEU:HA	1:F:619:LEU:HD23	1.84	0.40
1:F:643:THR:HG22	1:F:655:ILE:HD13	2.03	0.40
1:A:241:PRO:O	1:A:417:THR:HG21	2.20	0.40
1:D:224:ASP:O	1:D:225:LEU:HG	2.21	0.40
1:E:37:THR:O	1:E:41:THR:HG23	2.21	0.40
1:E:227:LYS:HB2	1:E:227:LYS:HE2	1.89	0.40
1:E:241:PRO:O	1:E:417:THR:HG21	2.20	0.40
1:E:641:ILE:HG21	1:E:655:ILE:HG21	2.02	0.40
1:F:37:THR:O	1:F:41:THR:HG23	2.21	0.40
1:G:37:THR:O	1:G:41:THR:HG23	2.21	0.40
1:H:496:LEU:HD21	1:H:545:SER:HB2	2.04	0.40
1:B:139:ARG:NH1	1:B:140:LEU:O	2.54	0.40
1:C:139:ARG:NH1	1:C:140:LEU:O	2.54	0.40
1:F:112:ILE:CD1	1:F:204:ILE:HG12	2.52	0.40
1:F:496:LEU:HD21	1:F:545:SER:HB2	2.04	0.40
1:G:557:LYS:HB3	1:G:557:LYS:HE2	1.81	0.40
1:B:643:THR:HG22	1:B:655:ILE:HD13	2.03	0.40
1:F:241:PRO:O	1:F:417:THR:HG21	2.20	0.40
1:G:112:ILE:CD1	1:G:204:ILE:HG12	2.52	0.40
1:G:227:LYS:HB2	1:G:227:LYS:HE2	1.90	0.40
1:G:643:THR:HG22	1:G:655:ILE:HD13	2.03	0.40

There are no symmetry-related clashes.

5.3 Torsion angles [i](#)

5.3.1 Protein backbone [i](#)

In the following table, the Percentiles column shows the percent Ramachandran outliers of the chain as a percentile score with respect to all PDB entries followed by that with respect to all EM entries.

The Analysed column shows the number of residues for which the backbone conformation was analysed, and the total number of residues.

Mol	Chain	Analysed	Favoured	Allowed	Outliers	Percentiles	
1	A	502/727 (69%)	486 (97%)	16 (3%)	0	100	100
1	B	502/727 (69%)	486 (97%)	16 (3%)	0	100	100

Continued on next page...

Continued from previous page...

Mol	Chain	Analysed	Favoured	Allowed	Outliers	Percentiles	
1	C	502/727 (69%)	486 (97%)	16 (3%)	0	100	100
1	D	502/727 (69%)	486 (97%)	16 (3%)	0	100	100
1	E	502/727 (69%)	486 (97%)	16 (3%)	0	100	100
1	F	502/727 (69%)	486 (97%)	16 (3%)	0	100	100
1	G	502/727 (69%)	486 (97%)	16 (3%)	0	100	100
1	H	502/727 (69%)	486 (97%)	16 (3%)	0	100	100
All	All	4016/5816 (69%)	3888 (97%)	128 (3%)	0	100	100

There are no Ramachandran outliers to report.

5.3.2 Protein sidechains ⓘ

In the following table, the Percentiles column shows the percent sidechain outliers of the chain as a percentile score with respect to all PDB entries followed by that with respect to all EM entries.

The Analysed column shows the number of residues for which the sidechain conformation was analysed, and the total number of residues.

Mol	Chain	Analysed	Rotameric	Outliers	Percentiles	
1	A	433/629 (69%)	433 (100%)	0	100	100
1	B	433/629 (69%)	433 (100%)	0	100	100
1	C	433/629 (69%)	433 (100%)	0	100	100
1	D	433/629 (69%)	433 (100%)	0	100	100
1	E	433/629 (69%)	433 (100%)	0	100	100
1	F	433/629 (69%)	433 (100%)	0	100	100
1	G	433/629 (69%)	433 (100%)	0	100	100
1	H	433/629 (69%)	433 (100%)	0	100	100
All	All	3464/5032 (69%)	3464 (100%)	0	100	100

There are no protein residues with a non-rotameric sidechain to report.

Sometimes sidechains can be flipped to improve hydrogen bonding and reduce clashes. All (53) such sidechains are listed below:

Mol	Chain	Res	Type
1	A	114	GLN

Continued on next page...

Continued from previous page...

Mol	Chain	Res	Type
1	A	164	ASN
1	A	259	ASN
1	A	420	ASN
1	A	546	ASN
1	A	571	HIS
1	A	671	ASN
1	B	114	GLN
1	B	164	ASN
1	B	259	ASN
1	B	420	ASN
1	B	546	ASN
1	B	571	HIS
1	B	671	ASN
1	C	114	GLN
1	C	164	ASN
1	C	259	ASN
1	C	420	ASN
1	C	546	ASN
1	C	571	HIS
1	C	671	ASN
1	D	114	GLN
1	D	164	ASN
1	D	259	ASN
1	D	420	ASN
1	D	546	ASN
1	D	571	HIS
1	D	671	ASN
1	E	114	GLN
1	E	164	ASN
1	E	259	ASN
1	E	420	ASN
1	E	546	ASN
1	E	571	HIS
1	E	671	ASN
1	F	114	GLN
1	F	164	ASN
1	F	259	ASN
1	F	420	ASN
1	F	546	ASN
1	F	671	ASN
1	G	114	GLN
1	G	164	ASN

Continued on next page...

Continued from previous page...

Mol	Chain	Res	Type
1	G	259	ASN
1	G	546	ASN
1	G	571	HIS
1	G	671	ASN
1	H	114	GLN
1	H	164	ASN
1	H	259	ASN
1	H	546	ASN
1	H	571	HIS
1	H	671	ASN

5.3.3 RNA [i](#)

There are no RNA molecules in this entry.

5.4 Non-standard residues in protein, DNA, RNA chains [i](#)

There are no non-standard protein/DNA/RNA residues in this entry.

5.5 Carbohydrates [i](#)

There are no oligosaccharides in this entry.

5.6 Ligand geometry [i](#)

There are no ligands in this entry.

5.7 Other polymers [i](#)

There are no such residues in this entry.

5.8 Polymer linkage issues [i](#)

There are no chain breaks in this entry.

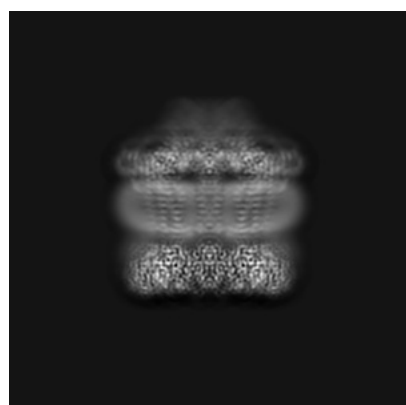
6 Map visualisation [i](#)

This section contains visualisations of the EMDB entry EMD-12349. These allow visual inspection of the internal detail of the map and identification of artifacts.


No raw map or half-maps were deposited for this entry and therefore no images, graphs, etc. pertaining to the raw map can be shown.

6.1 Orthogonal projections [i](#)

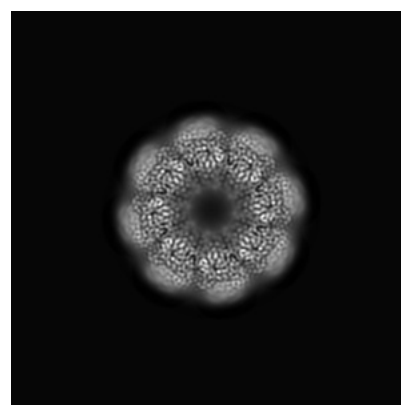
6.1.1 Primary map



X



Y

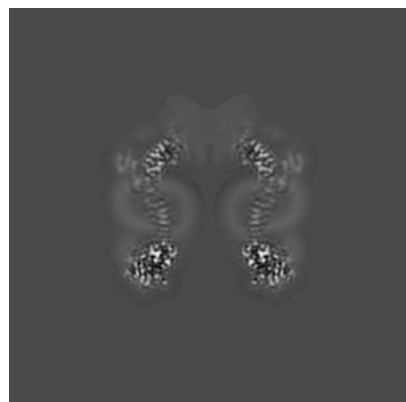


Z


The images above show the map projected in three orthogonal directions.

6.2 Central slices [i](#)


6.2.1 Primary map



X Index: 188



Y Index: 188



Z Index: 188

The images above show central slices of the map in three orthogonal directions.

6.3 Largest variance slices [i](#)


6.3.1 Primary map



X Index: 149



Y Index: 149




Z Index: 138


The images above show the largest variance slices of the map in three orthogonal directions.

6.4 Orthogonal standard-deviation projections (False-color) [i](#)

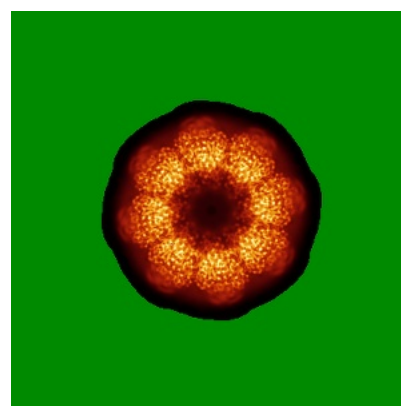
6.4.1 Primary map



X



Y




Z

The images above show the map standard deviation projections with false color in three orthogonal directions. Minimum values are shown in green, max in blue, and dark to light orange shades represent small to large values respectively.

6.5 Orthogonal surface views [i](#)

6.5.1 Primary map



The images above show the 3D surface view of the map at the recommended contour level 0.28. These images, in conjunction with the slice images, may facilitate assessment of whether an appropriate contour level has been provided.

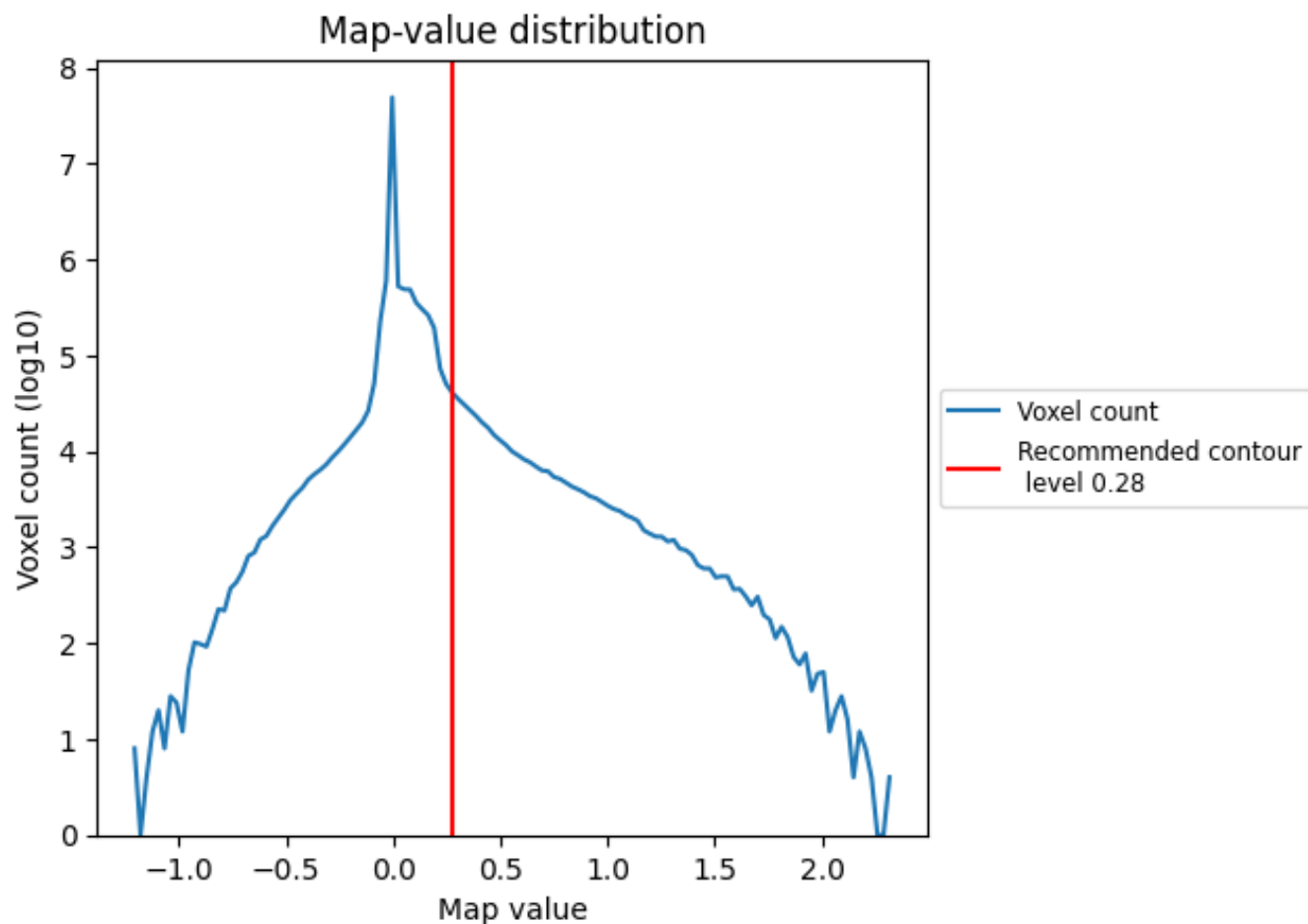
6.6 Mask visualisation [i](#)

This section was not generated. No masks/segmentation were deposited.

7 Map analysis [i](#)

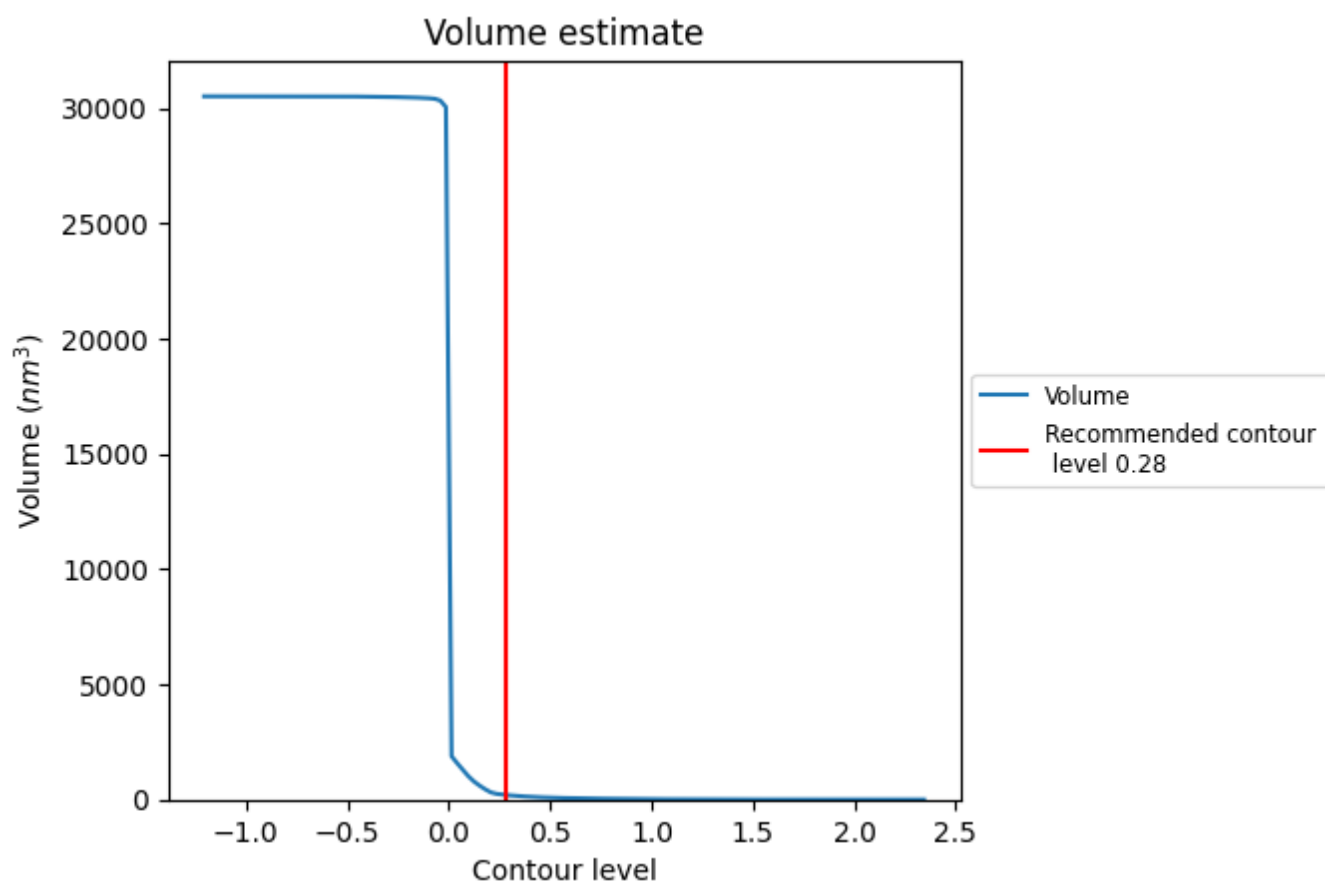
This section contains the results of statistical analysis of the map.

7.1 Map-value distribution [i](#)



The map-value distribution is plotted in 128 intervals along the x-axis. The y-axis is logarithmic. A spike in this graph at zero usually indicates that the volume has been masked.

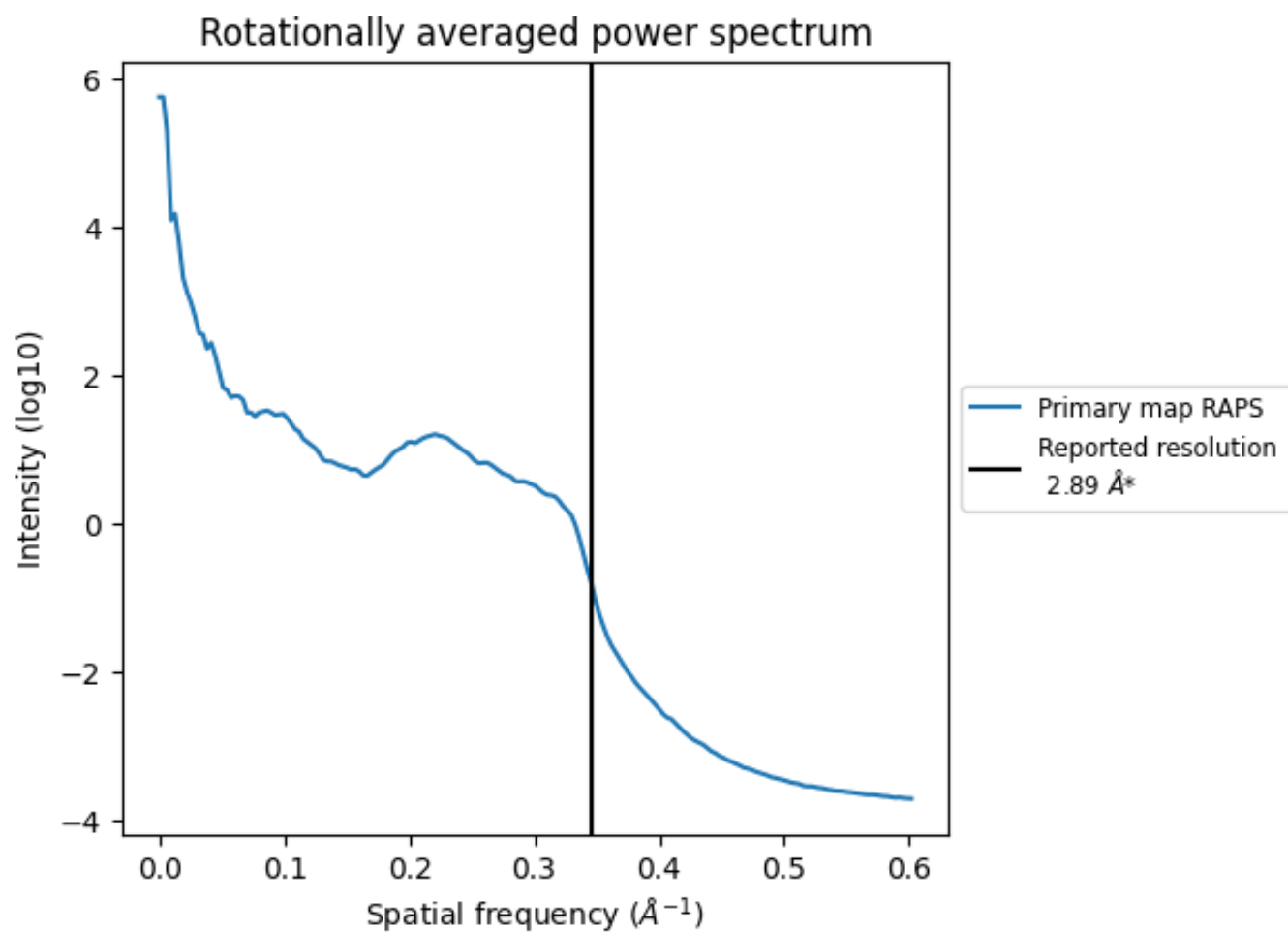
7.2 Volume estimate [i](#)



The volume at the recommended contour level is 201 nm³; this corresponds to an approximate mass of 181 kDa.

The volume estimate graph shows how the enclosed volume varies with the contour level. The recommended contour level is shown as a vertical line and the intersection between the line and the curve gives the volume of the enclosed surface at the given level.

7.3 Rotationally averaged power spectrum ⓘ



*Reported resolution corresponds to spatial frequency of 0.346 Å⁻¹

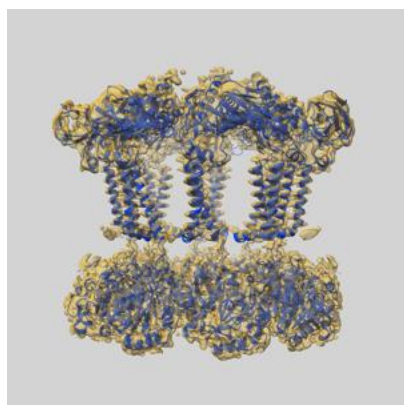
8 Fourier-Shell correlation ⓘ

This section was not generated. No FSC curve or half-maps provided.

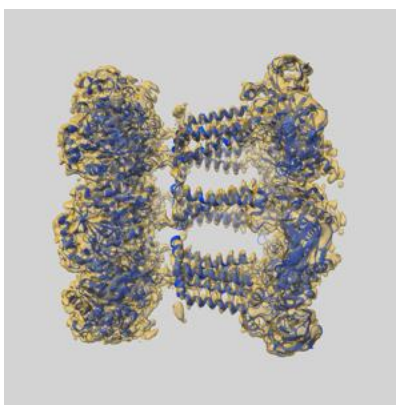
9 Map-model fit [i](#)

This section contains information regarding the fit between EMDB map EMD-12349 and PDB model 7NI2. Per-residue inclusion information can be found in section 3 on page 6.

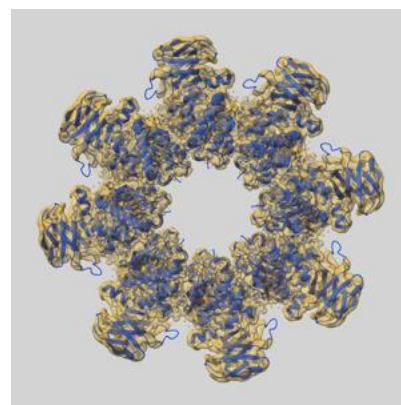
9.1 Map-model overlay [i](#)



X



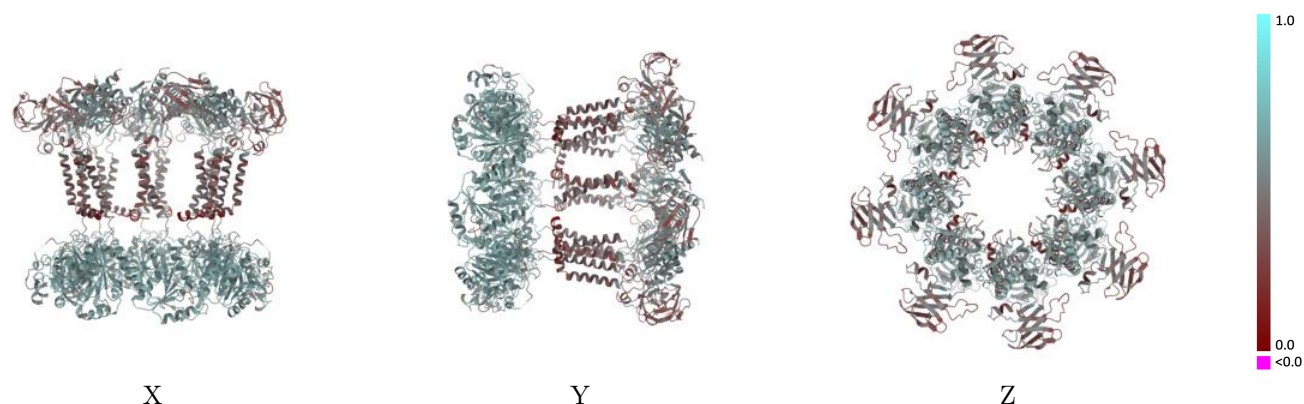
Y



Z

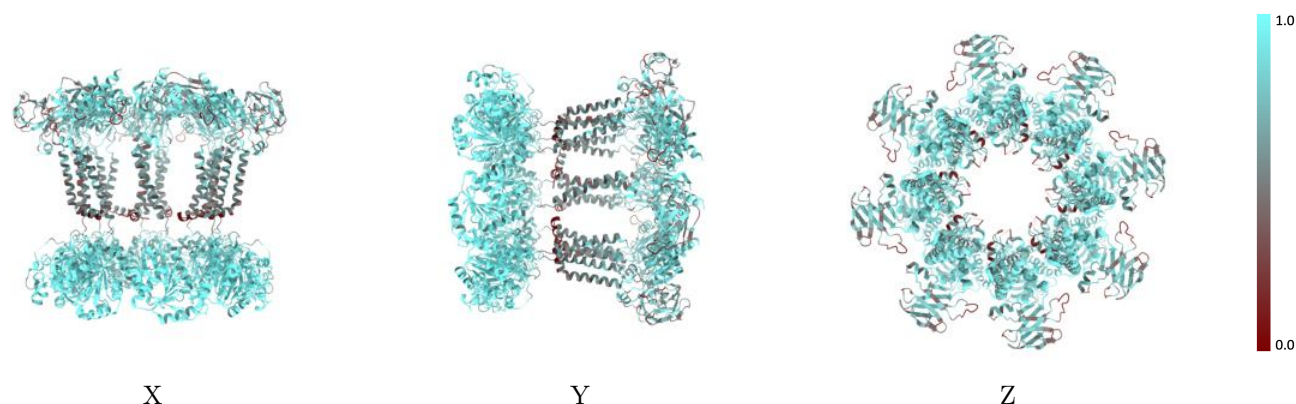
The images above show the 3D surface view of the map at the recommended contour level 0.28 at 50% transparency in yellow overlaid with a ribbon representation of the model coloured in blue. These images allow for the visual assessment of the quality of fit between the atomic model and the map.

9.2 Q-score mapped to coordinate model [i](#)



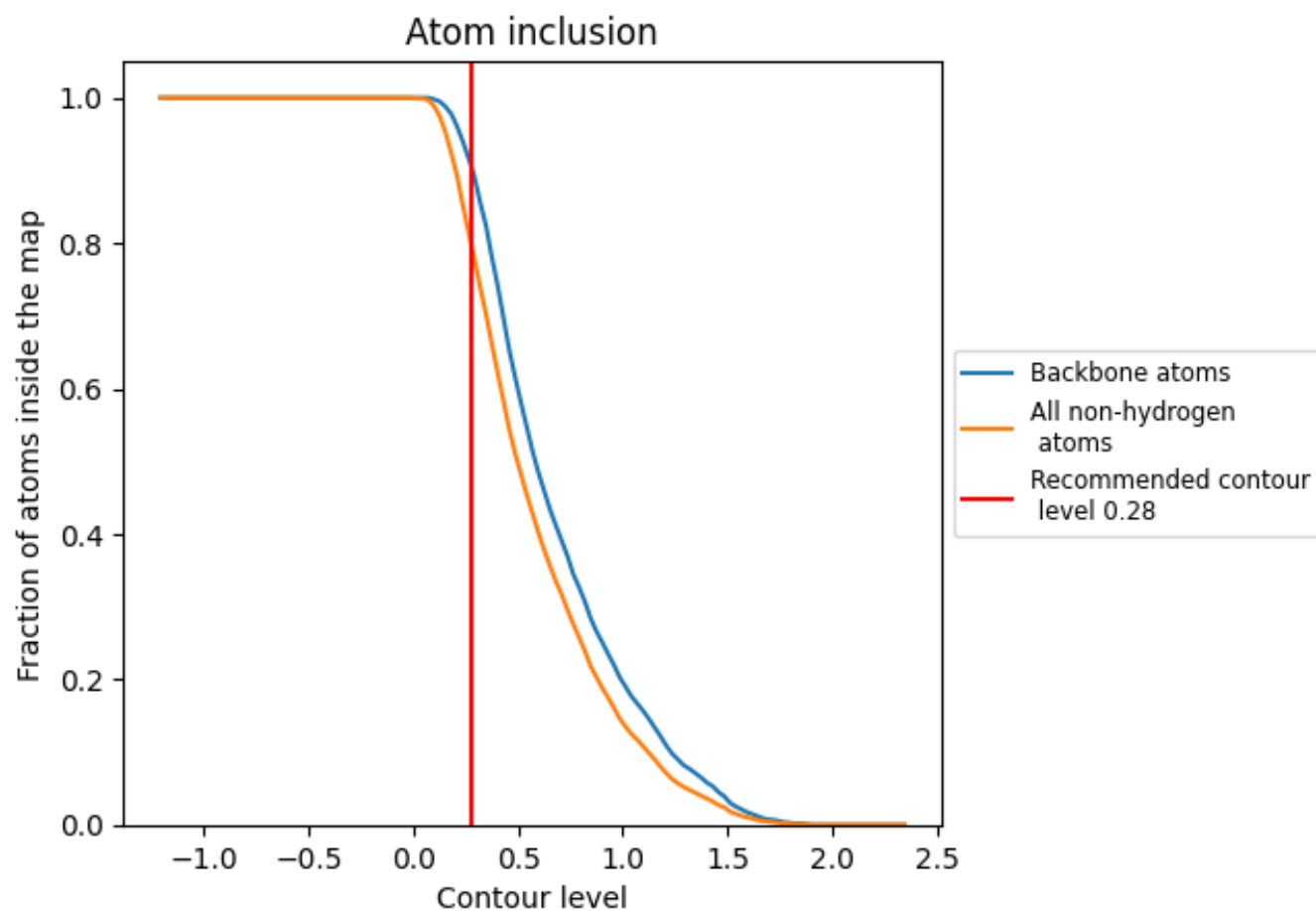
The images above show the model with each residue coloured according to its Q-score. This shows their resolvability in the map with higher Q-score values reflecting better resolvability. Please note: Q-score is calculating the resolvability of atoms, and thus high values are only expected at resolutions at which atoms can be resolved. Low Q-score values may therefore be expected for many entries.

9.3 Atom inclusion mapped to coordinate model [i](#)



The images above show the model with each residue coloured according to its atom inclusion. This shows to what extent they are inside the map at the recommended contour level (0.28).

9.4 Atom inclusion [i](#)



At the recommended contour level, 90% of all backbone atoms, 79% of all non-hydrogen atoms, are inside the map.

9.5 Map-model fit summary ⓘ

The table lists the average atom inclusion at the recommended contour level (0.28) and Q-score for the entire model and for each chain.

Chain	Atom inclusion	Q-score
All	<div><div></div></div> 0.7940	<div><div></div></div> 0.5030
A	<div><div></div></div> 0.7950	<div><div></div></div> 0.5020
B	<div><div></div></div> 0.7920	<div><div></div></div> 0.5020
C	<div><div></div></div> 0.7940	<div><div></div></div> 0.5030
D	<div><div></div></div> 0.7930	<div><div></div></div> 0.5040
E	<div><div></div></div> 0.7950	<div><div></div></div> 0.5030
F	<div><div></div></div> 0.7950	<div><div></div></div> 0.5040
G	<div><div></div></div> 0.7940	<div><div></div></div> 0.5030
H	<div><div></div></div> 0.7920	<div><div></div></div> 0.5040

1.0

0.0

<0.0